



Installation Guide For Style DAL8615EK

Tools Required



Light Source



2 BULBS REQUIRED BULBS NOT INCLUDED

⚠ Warnings and Cautions

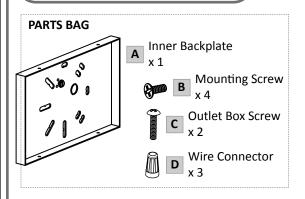
Turn off the electricity at the circuit breaker before installation. Consult a licensed electrician if in doubt about installation.

Turn off power to the fixture and allow the bulbs to cool before replacing.

Package Contents

Preparation: Identify and inspect all parts before beginning the installation.

Missing or damaged parts? Contat your original place of purchase.



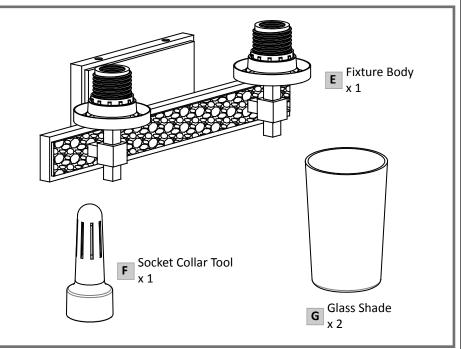
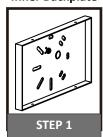


Table of Contents

Inner Backplate



STEP 2

Wiring

Fixture Body

STEP 3





