MOEN[®]

Specifications

There is more than 1 version of this model. Page down to identify the version you have.

DESCRIPTION

- Metal construction
- Integral 1/2" PEX
- Includes (2) 1/2" CPVC adapters
- Designed to be installed on finished decks up to 1-3/16" (30mm) on 10" centers
- Includes test plud

OPERATION

- · Can be installed with any Moen deck mounted Roman tub trim kit
- Rotate hot side handle counterclockwise to open (clockwise to close) and the cold side handle clockwise to open (counterclockwise to close)

FLOW

• Designed to deliver 17 gpm at 45 psi. (60L/min)

CARTRIDGE

1258 cartridge design with nonmetallic and stainless steel materials

STANDARDS

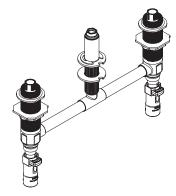
 Designed and manufactured to comply with the applicable requirements of: ASME A112.18.1/CSA B-125.1, ASTM F1807, CSA B137.5 for PEX, ASTM D2846, CSA B137.6 for CPVC and all applicable requirements referenced therein

WARRANTY

- Lifetime limited warranty against leaks, drips and finish defects to the original homeowner
- 10 year limited warranty when used in a multifamily installation
- 5 year limited warranty when used in a commercial installation

Visit www.moen.com/support for complete details and limitations

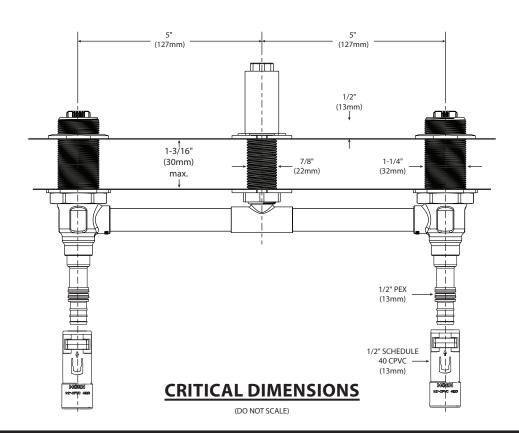
NOTE: Plumbing codes require this product to be used with a device conforming to ASSE.



Roman Tub High Flow Rough-In Valve 10" - Fixed Type

Model: 4797

104465 Thermostatic mixing valve sold separately is certified to ASSE 1070 and CSA B-125.3



FOR MORE INFORMATION CALL: 1-800-BUY-MOEN www.moen.com

MOEN®

DESCRIPTION

- Metal construction
- Integral 1/2" PEX
- Includes (2) 1/2" CPVC adapters
- Designed to be installed on decks up to 1-3/8" (35mm) on 10" centers
- Accommodates 1/2" (13mm) additional finish deck
- Includes test plug

OPERATION

- Can be installed with any Moen deck mounted Roman tub trim kit
- Rotate hot side handle counterclockwise to open (clockwise to close) and the cold side handle clockwise to open (counterclockwise to close)

Designed to deliver 17 gpm at 45 psi. (60L/min)

CARTRIDGE

1248 cartridge design with nonmetallic and stainless steel materials

STANDARDS

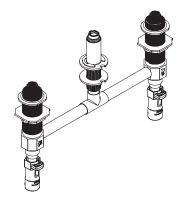
Designed and manufactured to comply with the applicable requirements of: ASME A112.18.1/CSA B-125.1, ASTM F1807, CSA B137.5 for PEX, ASTM D2846, CSA B137.6 for CPVC and all applicable requirements referenced therein

WARRANTY

- Lifetime limited warranty against leaks, drips and finish defects to the original homeowner
- 10 year limited warranty when used in a multifamily installation
- 5 year limited warranty when used in a commercial installation Visit www.moen.com/support for complete details and limitations

NOTE: Plumbing codes require this product to be used with a device conforming to ASSE.

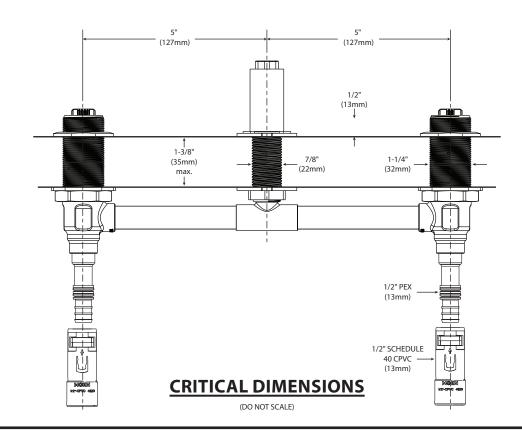
Specifications



Roman Tub High Flow Rough-In Valve 10" - Fixed Type

Model: 4797

104465 Thermostatic mixing valve sold separately is certified to ASSE 1070 and CSA B-125.3



FOR MORE INFORMATION CALL: 1-800-BUY-MOEN