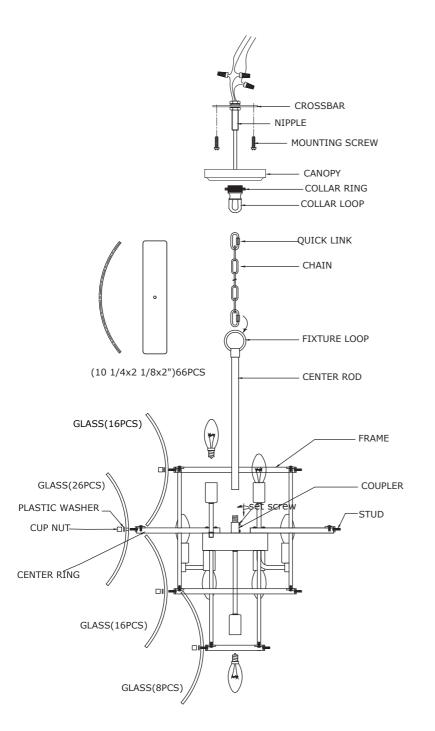




ASSEMBLY INSTRUCTION MODEL# ABI-2006-AG-BL





All electrical components must be installed by a licensed electrician in accordance with the National Electric Code and the appropriate

local electrical codes.



You will need 13 Candelabra Base Bulb 40 Watts Recommended 60 Watts Max. USE LED BULBS FOR EXTENDED USE This fixture is Dry rated

How to install

- ${\bf 1.} {\bf Decide}$ the preferred hanging height and choose the correct length of chain needed. Feed the fixture wire through the center rod and screw it onto the coupler. (Loosen the set screw if the center rod can not be screwed all the way down).
- 2. Install the mounting bar onto the outlet box by using the two machine screws.
- 3.Attach one end of the quick link to the fixture loop, and the other end to the chain. Weave the fixture wire through the chain links. Slip the collar ring and canopy down over end of
- 4. Raise the fixture up to the ceiling, and connect the other end of chain to the collar loop using a quick link.
- 5. Feed the wires carefully through the collar loop and nipple. Connect the electrical wires as shown.
- 6. Carefully raise the canopy up to the ceiling and secure with the collar ring.
- 7.Install the bulbs into socket.
- 8. Starting from the bottom of frame, place the glass over the stud on the frame and secure with the plastic washers and cap nuts.Do not over tighten the cap nut to prevent the glass from breaking. Dress the glass on the center ring last.

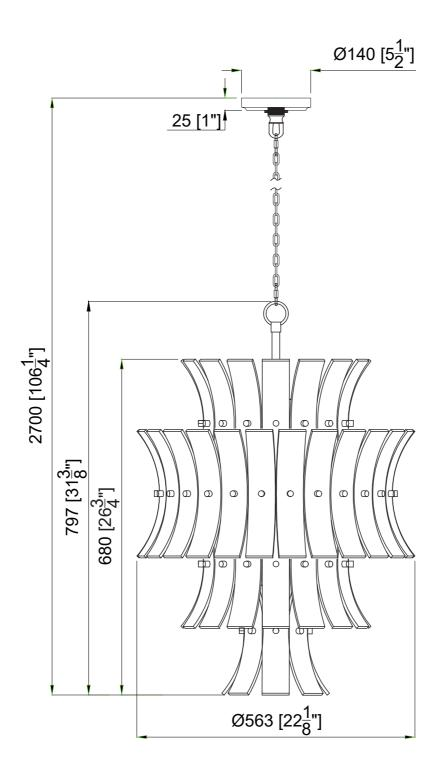
Glass Sets

1.66 pcs Blue Glass(10 1/4x2 1/8x2")





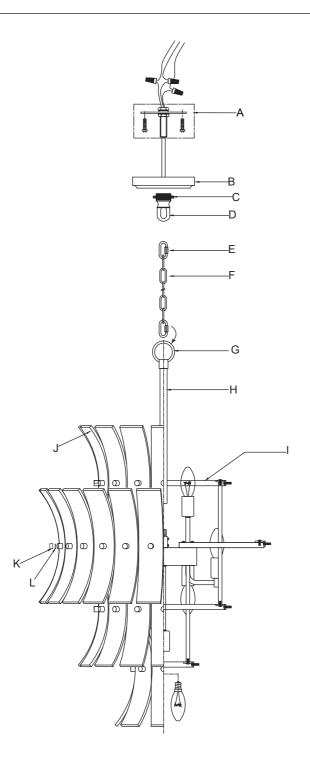
ASSEMBLY INSTRUCTION MODEL# ABI-2006-AG-BL







ASSEMBLY INSTRUCTION MODEL# ABI-2006-AG-BL



Part Number

Part Numbers

- A. Mounting hardware includes
 - (2)-Mounting screws
 - (1)-Crossbar
 - (2)-Hex.nuts
 - (1)-Nipple

- (1)-Nipple
 B. (1)-Canopy,D5-1/2xH1"
 (XBN2006AGCAN5.5IN)
 C. (1)-Collar ring
 D. (1)-Collar loop
 E. (2)-Quick link
 F. (1)-Chain,D5mmxL72"
 (XBN2006AGCHA5MM)
 G. (1)-Fixture loop
 H. (1)-Center rod,D16xL12"
 (XBN2006AGROD12IN)
 I. (1)-Frame
 J. (66)-Blue glass,H10 1/4x)
- J. (66)-Blue glass,H10 1/4xW2 1/8xD2" (XBN2006BLGLA10.25IN)
 K. (66)-Cap nut,D3/8xH3/8"
 L. (132)-Plastic washer