

# STILO 7

# 120V PENDANTS

# **SPECIFICATIONS:**

#### **DESCRIPTION**

Stilo 7 is a classic open-ended cylinder of handcrafted European glass, a shape that will stand the test of time.

#### **LAMPING**

**Standard:** 40W B10 Candelabra base (E12) Incandescent 120V, or 50W Xenon, lamp not included. Dimmable with standard incandescent dimmer (not included).

**Medium:** 40W B10 Medium-base incandescent 120V, not included. (Incandescent dimmer is suitable for dimming, not included)

**Halogen:** 40W G9 Low-pressure Halogen 120V, included. Lamp is suitable for use in an open fixture, dimmable.

**LED:** 5W Replaceable source, 120V, dimmable, 90+ CRI, 3000°K CCT, 500 lumens, 30,000 hours. Lamp included. (Additional Color Temperatures available, including 3500°K and 4000°K)

#### **DIFFUSER**

Shade shall be handcrafted glass of various decors. 4" Dia. x 7" H **Opening sizes:** 3x7mm holes.

#### **SUSPENSION**

**Cord-hung:** 10' SVT-type cord, complete with 5" decorative sleeve at the socketholder. Jacket coordinates with metal finish. Plated stamped steel construction. Black, Bronze or Satin Nickel. See next page for mulit light options.

**Stem-mount:** Includes 4 connectable stem sections (3", 6", 12" and 18" lengths) plus telescoping piece for up to 3" adjustment, 10' max. 5" Dia. canopy (with swivel) and stem sections are plated steel. Black, Bronze or Satin Nickel. \*Additional Stem Sections can be ordered under accessories.



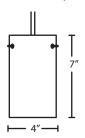
STILO 7 SHOWN IN CHALK (4404KR) & TITAN (4404TN)

#### **MOUNTING**

Installs directly to a 4" octagonal ceiling box. Suitable for sloped ceilings.

#### **LABELS**

UL or ETL Listed. Suitable for Damp Locations (interior use only).
Consult factory concerning lower wattage labeling for energy requirements.





# **Project Information:**

For ordering information, see next page

All dimensions provided are nominal.
Allowance must be made for dimensional tolerance in handcrafted glasses.

**REV 7/22** 



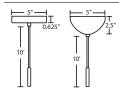
#### **ORDERING:**

CONNECTION	- SHADE OPTIONS		- LAMP OPTIONS		- METAL FINISH		0	PTIONS
Cord Fixture	<b>440407</b> 0	)pal Matte	(blank)	40W B10 Cand	BK	Black	L	15' cord
1BC 1 Lt. Dome	440419 (	arrera	MED	40W B10 Med	BR	Bronze	LW	Low
1BT 1 Lt. Flat	440480 A	Amber Matte	HAL	40W G9 Halogen	SN	Satin Nickel		wattage
	<b>440486</b> B	Blue Cloud	LED*	5W LED 120V,				labeling
Stem Fixture	<b>4404CE</b> (	Eeylon		dimmable				
1TT 1 Lt. Flat	<b>4404CH</b> (	herry	******	*CCT options available				
	4404HN H	loney		act factory)				
Multi light Cord Fixture	4404KR (	halk						
<b>B</b> For Multi light	<b>44040K</b> 0	)ak						
Canopy	<b>4404TN</b> T	itan	Ex. 1BT-4404HN-SN					

Stilo 7 Pendant w/ Honey Glass, Satin Nickel Finish, Flat Canopy

#### **PENDANT OPTIONS:**

#### 1BT / 1BC / B CORD-HUNG PENDANT



- Flat (1BT) or Dome (1BC) Canopy styles. Dome style allows adjustment without cutting cord.
- "B" option is pendant less canopy for multiport canopy (options to the right)
- Suitable for sloped ceilings
- Cord: 10' SVT, 5" sleeve at socketholder
- Also available in 15
- · Black, Bronze or Satin Nickel
- · Cord Sleeves are available in 18" lengths

# **1TT** STEM PENDANT



- Swivel at canopy, suitable for sloped ceilings
- Includes telescoping section plus 4 connectable stem sections, (1x 3", 1x 6", 1x 12", 1x 18"), 10' max
- · Black, Bronze or Satin Nickel
- · Additional Stem Sections can be ordered under Accessories

#### **ACCESSORIES:**

# **ADDITIONAL STEM SECTIONS:**

Additional connecting stems are available to increase overall length of a Stem Pendant, up to 10' max. Telescoping adjustable section allows up to 3" movement.

T20A-SN, BK or BR Adi. Section T203-SN, BK or BR 3" Section T206-SN, BK or BR 6" Section T212-SN, BK or BR 12" Section T218-SN, BK or BR 18" Section

#### LONGER CORD LENGTHS:

Longer cord length of 15' available. Add an " $\boldsymbol{L}$ " to the end of the item number, i.e. 1JC-169707-SN-L.

#### **LOW WATTAGE LABELING:**

Incandescent fixture supplied with 16 watt relamp label.

Add an "LW" to the end of the item number, i.e. 1JC-169707-SN-LW.

# **CORD SLEEVES:**

If concealing the cord is desired on a Cord-hung Pendant, order our 0.25" dia. metal sleeves. Each sleeve is 18" long and may be field cut.

T118-BK Black T118-BR Bronze T118-SN Satin Nickel

#### STEMHOOKS:

Suspension hooks allow cord drops to be placed wherever desired. Suitable for sloped ceilings or for greater multilight spacing

T103BK Black T103BR **Bronze** Satin Nickel T103SN

#### MULTIPORT CANOPY OPTIONS FOR CORD PENDANTS

#### T33X 3 LIGHT ROUND CANOPY



- Suitable for sloped ceilings
- · Black, Bronze or Satin Nickel
- 10" Dia. shades MAX, with staggered heights
- \* For larger diameter glasses, Stemhooks are required for spacing

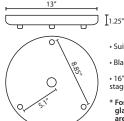
ceilings

Satin Nickel

MAX, with staggered heights

are required for

# T33XL 3 LIGHT LARGE ROUND CANOPY

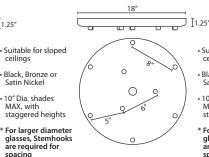


- Suitable for sloped ceilings
- · Black, Bronze or Satin Nickel
- · 16" Dia. shades MAX, with staggered heights
- For larger diameter glasses, Stemhooks are required for spacing

#### T36X 6 LIGHT ROUND CANOPY

# 1.25" Suitable for sloped Black, Bronze or $\bigcirc$ 10" Dia. shades

# T39X 9 LIGHT ROUND CANOPY



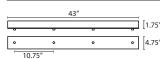
- - Suitable for sloped ceilings
  - Black, Bronze or Satin Nickel
  - 10" Dia. shades MAX, with staggered heights
  - \* For larger diameter glasses, Stemhooks are required for spacing

# T33V 3 LIGHT BAR CANOPY



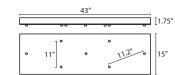
- · Suitable for sloped ceilings
- · Black, Bronze or Satin Nickel
- 20" Dia. shades MAX, with staggered heights
- \* For larger diameter glasses, Stemhooks are required for spacing

### T34V 4 LIGHT BAR CANOPY



- · Suitable for sloped ceilings
- · Black, Bronze or Satin Nickel
- 20" Dia. shades MAX, with staggered heights \* For larger diameter glasses, Stemhooks are required for spacing

# T37V 7 LIGHT BAR CANOPY



- · Suitable for sloped ceilings
- Black, Bronze or Satin Nickel
- 20" Dia. shades MAX, with staggered heights
- \* For larger diameter glasses, Stemhooks are required for spacing

#### **HOW TO ORDER A MULTILIGHT FIXTURE**

Order your canopy with the selected 120V multi light pendants (indicated by "B" or "J" prefix) for the complete fixture:

**Example: 1x T33X-SN** (3 Light Round Canopy)

1x B-440419-SN (Stilo 7 Pendant in Carrera)

1x B-440419-SN (Stilo 7 Pendant in Carrera)

1x B-4404HN-SN (Stilo 7 Pendant in Honey)