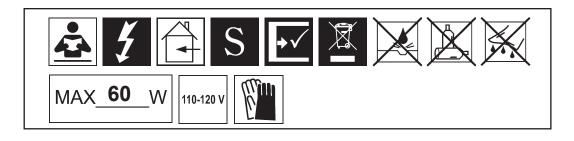


T HIS DESIGN IS THE PROPRIETARY TRADE DRESS/TRADEMARK OF W SCHONBEK LLC.



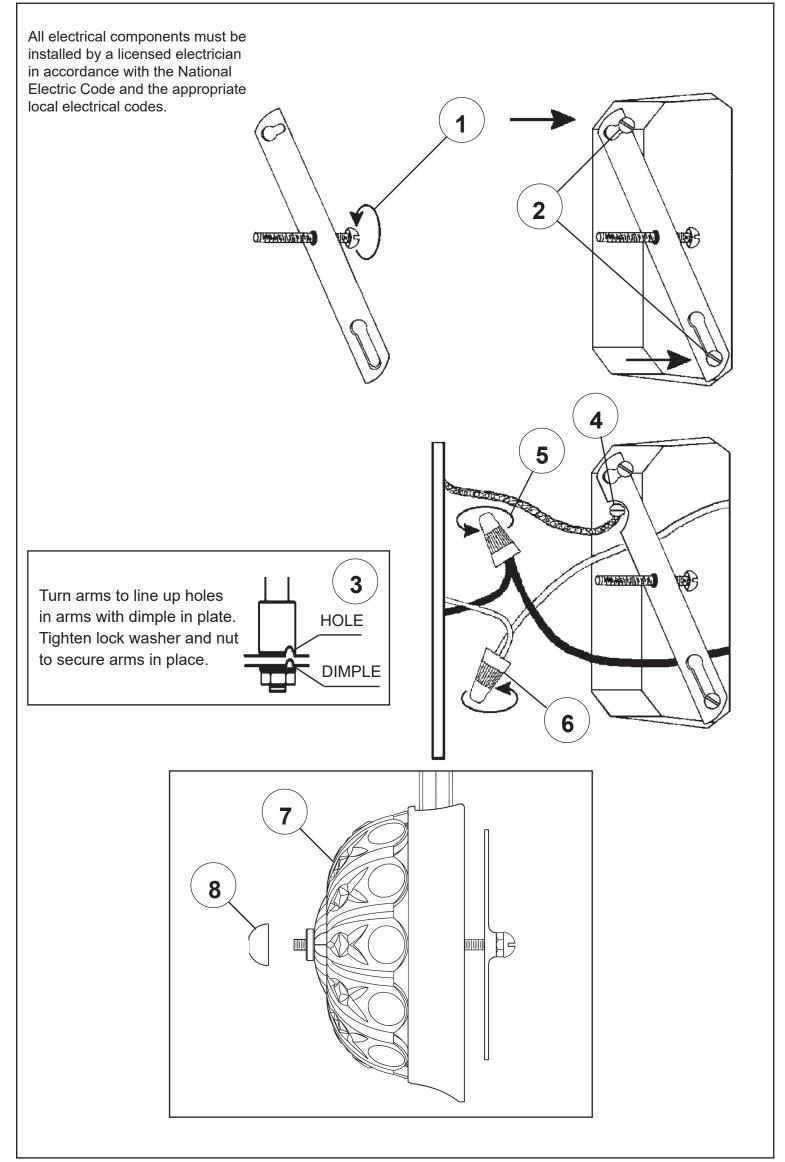


SCHONBEK S



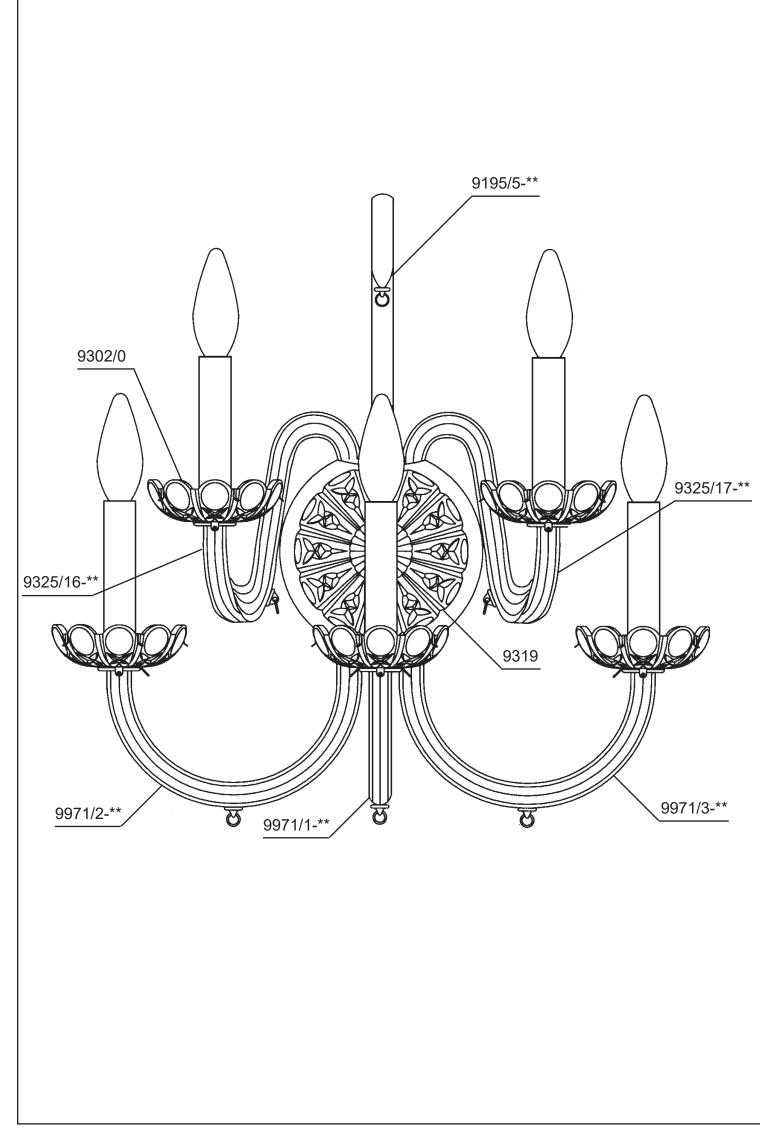
Body Length: 23" Extension: 9-1/2" Hanging Weight: 9 lbs.

SCHONBEK

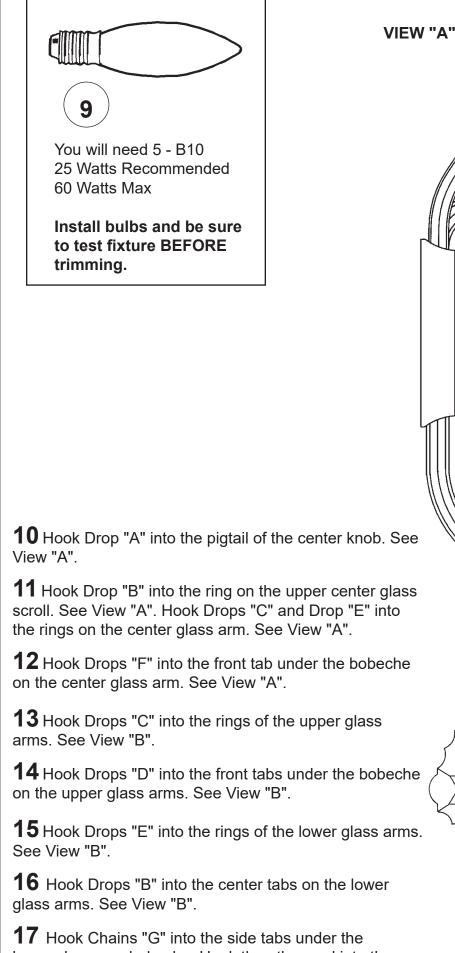


Ŵ	<u>^^^</u>	
		\mathbb{W}



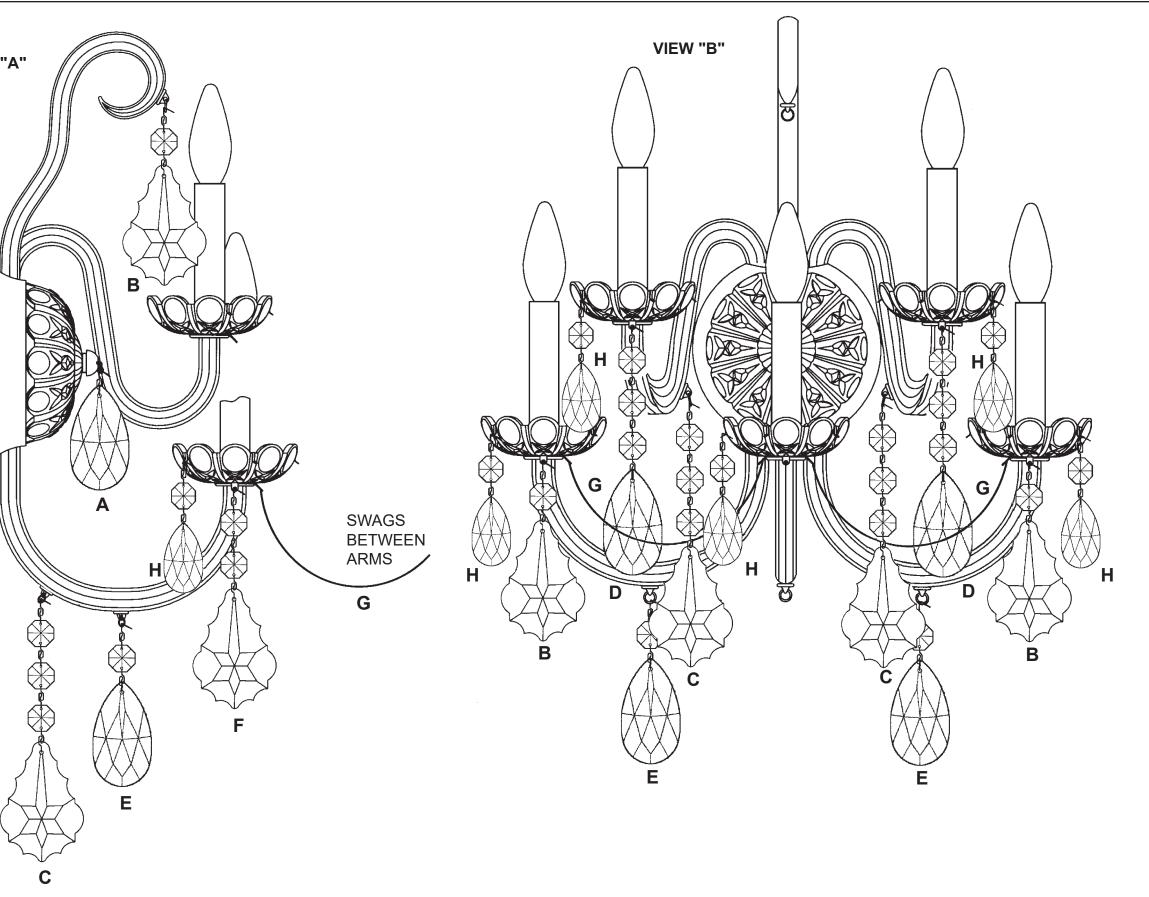


6806-___H



If Hook Chains "G" into the side tabs under the lower glass arm bobeche. Hook the other end into the side tabs under the center glass arm bobeche. Chains "G" are swagged between the center glass arm and the outside glass arms. See View "B".

18 Every bobeche is trimmed with Drops "H", suspended from every bracket between the scallops. See View "B".

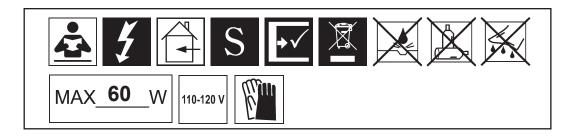






T HIS DESIGN IS THE PROPRIETARY TRADE DRESS/TRADEMARK OF W SCHONBEK LLC.






SCHONBEK S



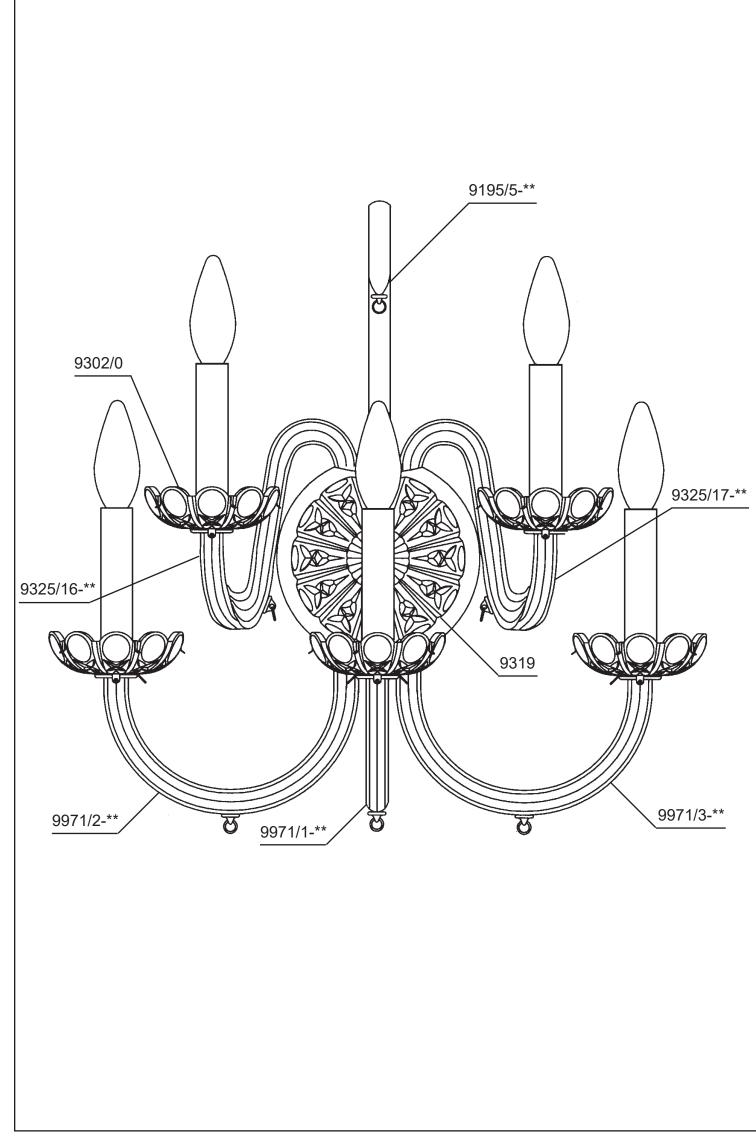
Body Length: 23" Extension: 9-1/2" Hanging Weight: 9 lbs.

SCHONBEK

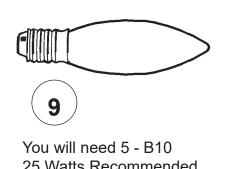


Ŵ	<u>^^^</u>	
		\mathbb{W}



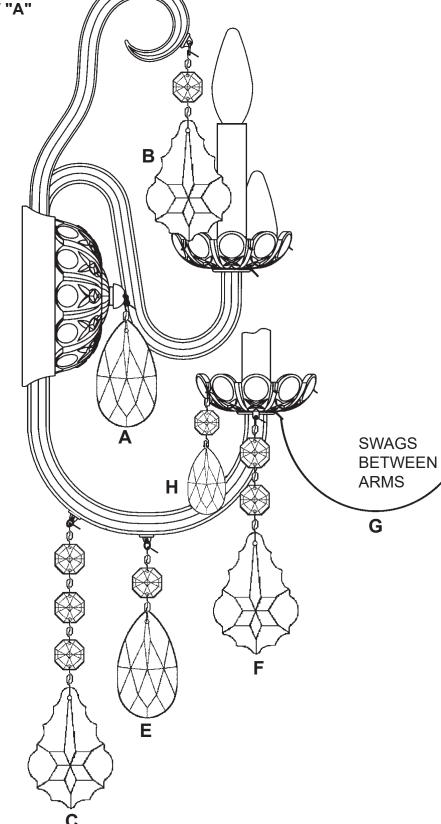


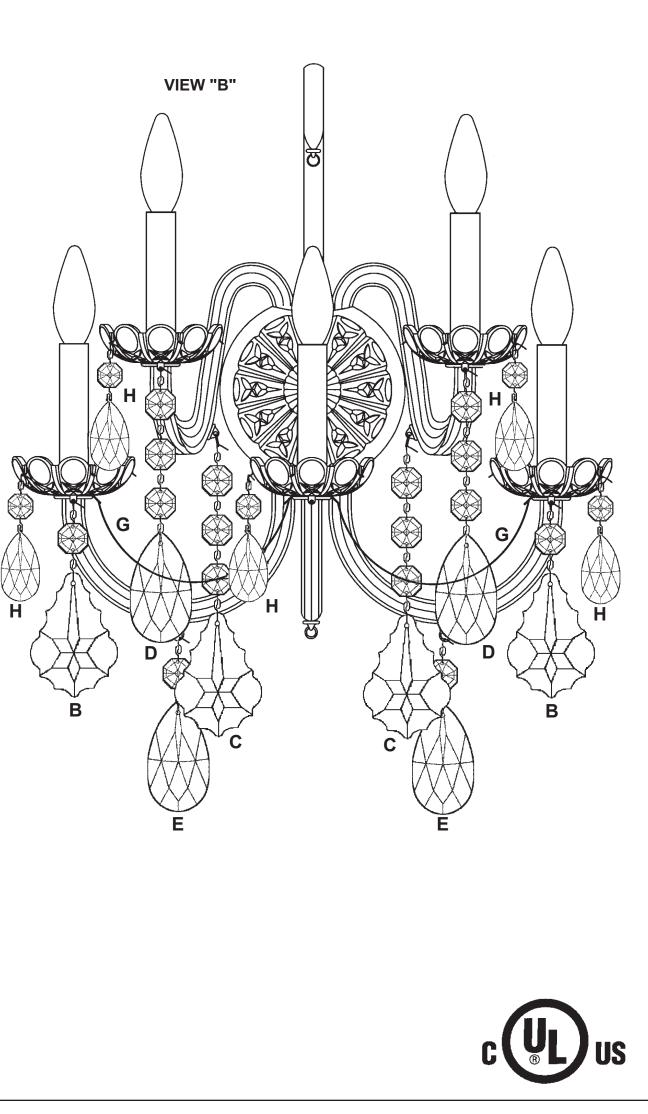
6806-___R



25 Watts Recommended 60 Watts Max

Install bulbs and be sure to test fixture BEFORE trimming. VIEW "A"





10 Hook Drop "A" into the pigtail of the center knob. See View "A".

11 Hook Drop "B" into the ring on the upper center glass scroll. See View "A". Hook Drops "C" and Drop "E" into the rings on the center glass arm. See View "A".

12 Hook Drops "F" into the front tab under the bobeche on the center glass arm. See View "A".

13 Hook Drops "C" into the rings of the upper glass arms. See View "B".

14 Hook Drops "D" into the front tabs under the bobeche on the upper glass arms. See View "B".

15 Hook Drops "E" into the rings of the lower glass arms. See View "B".

16 Hook Drops "B" into the center tabs on the lower glass arms. See View "B".

17 Hook Chains "G" into the side tabs under the lower glass arm bobeche. Hook the other end into the side tabs under the center glass arm bobeche. Chains "G" are swagged between the center glass arm and the outside glass arms. See View "B".

18 Every bobeche is trimmed with Drops "H", suspended from every bracket between the scallops. See View "B".

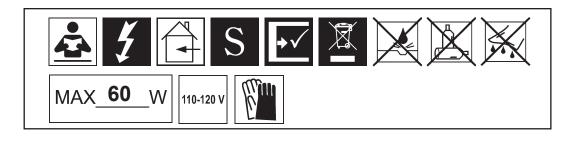


PAGE 5



T HIS DESIGN IS THE PROPRIETARY TRADE DRESS/TRADEMARK OF W SCHONBEK LLC.



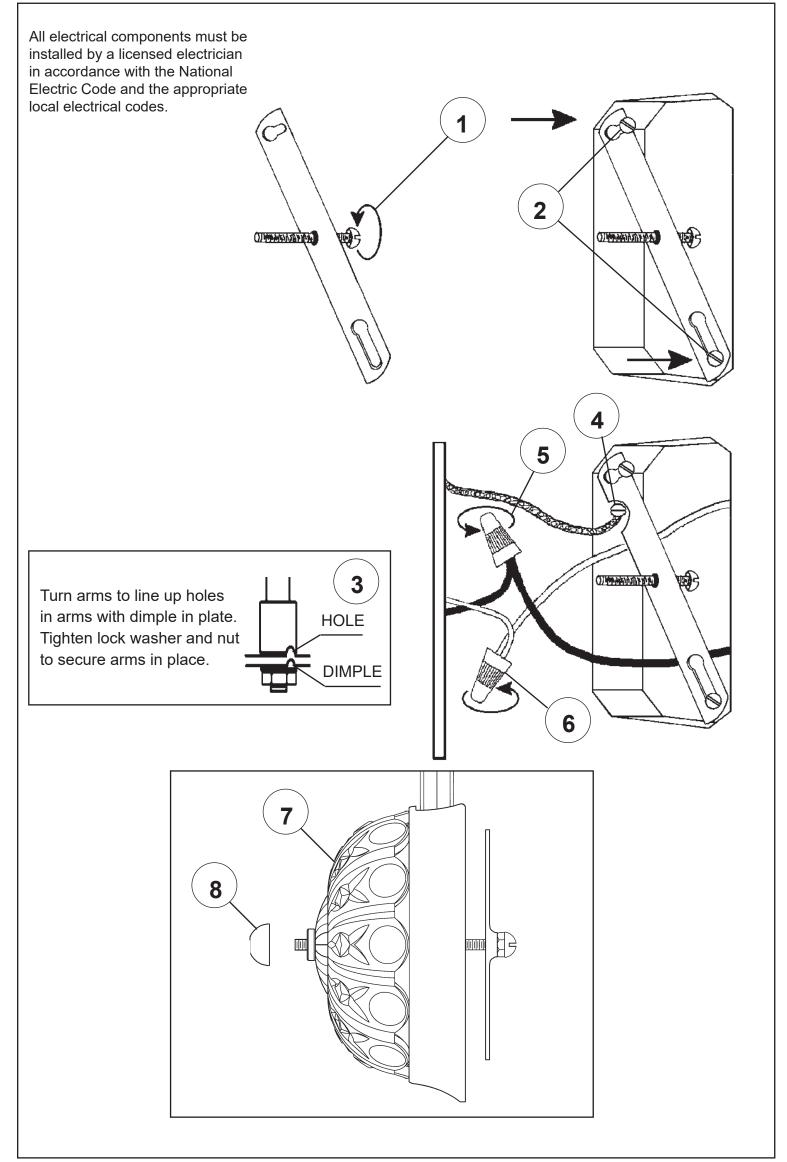


SCHONBEK S



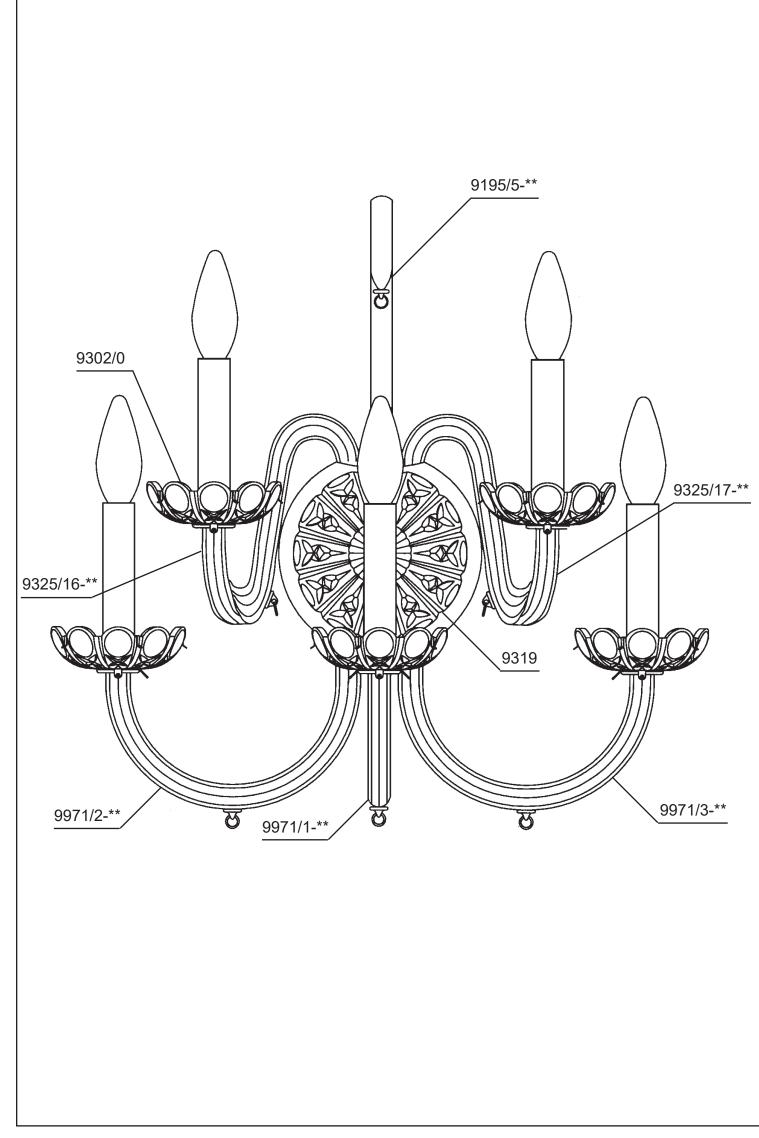
Body Length: 23" Extension: 9-1/2" Hanging Weight: 9 lbs.

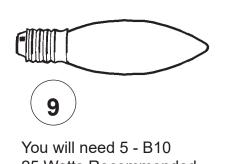
SCHONBEK



Ŵ	<u>^^^</u>	
		\mathbb{W}

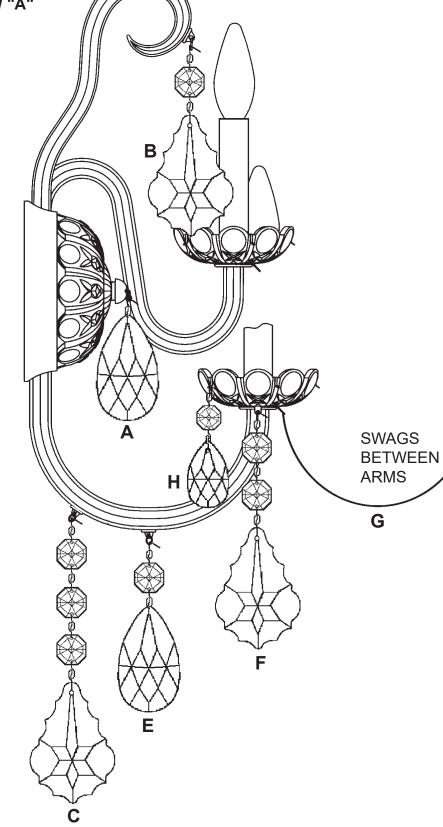






25 Watts Recommended 60 Watts Max

Install bulbs and be sure to test fixture BEFORE trimming. VIEW "A"



VIEW "B"

10 Hook Drop "A" into the pigtail of the center knob. See View "A".

11 Hook Drop "B" into the ring on the upper center glass scroll. See View "A". Hook Drops "C" and Drop "E" into the rings on the center glass arm. See View "A".

12 Hook Drops "F" into the front tab under the bobeche on the center glass arm. See View "A".

13 Hook Drops "C" into the rings of the upper glass arms. See View "B".

14 Hook Drops "D" into the front tabs under the bobeche on the upper glass arms. See View "B".

15 Hook Drops "E" into the rings of the lower glass arms. See View "B".

16 Hook Drops "B" into the center tabs on the lower glass arms. See View "B".

17 Hook Chains "G" into the side tabs under the lower glass arm bobeche. Hook the other end into the side tabs under the center glass arm bobeche. Chains "G" are swagged between the center glass arm and the outside glass arms. See View "B".

18 Every bobeche is trimmed with Drops "H", suspended from every bracket between the scallops. See View "B".



