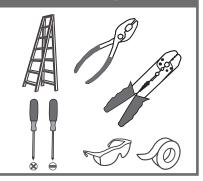


Installation Guide For Styles WKF8411EK and WKF8411W

Tools Required



Light Source



3 BULBS REQUIRED BULBS NOTINCLUDED

△ Warnings and Cautions

Turn off the electricity at the circuit breaker before installation. Consult a licensed electrician if in doubt about installation.

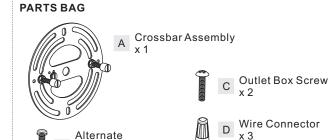
Turn off power to the fixture and allow the bulbs to cool before replacing.

Package Contents

Preparation: Identify and inspect all parts before beginning the installation.

Missing or damaged parts? Contact your original place of purchase.

Mounting Screw



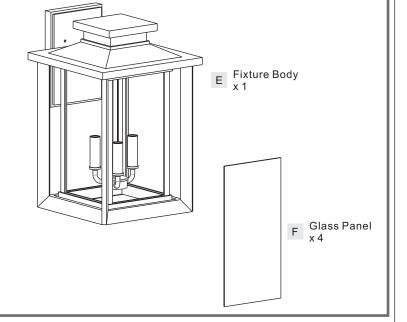


Table of Contents



Crossbar Assembly

STEP 2

