

# **INSTALLATION GUIDE FOR PCZOL8612C**



# **SAFETY INFORMATION**

Released Date: 2022-09-07

Wattage

13W

120Vac, 60Hz

Model No.

PCZOL8612C

Ratings

Please read and understand this entire manual before attempting to assemble, install or operate the product.

### WARNING

 RISK OF ELECTRIC SHOCK - Before beginning installation, turn off electricity at the circuit breaker box or the main fuse box.

#### CAUTION

- For your safety, read instructions completely before beginning installation.
- If in doubt about electrical installation, consult a licensed electrician.

## **TOOLS REQUIRED**





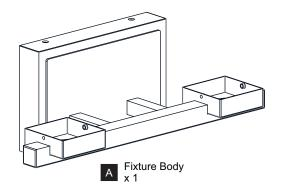


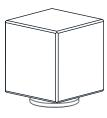
## **CARE AND MAINTENANCE**

 Wipe clean using soft, dry cloth or static duster. Always avoid using harsh chemicals and abrasives to clean fixture as they may damage the finish.

If you need further assistance call Quoizel Customer Care at 1-800-645-3184 (9:00am - 5:00pm EST), or visit us on-line at www.quoizel.com.

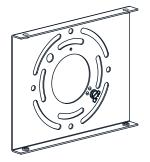
## **PACKAGE CONTENTS**





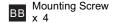
B Glass x 2

### **MOUNTING HARDWARE**

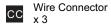












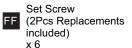


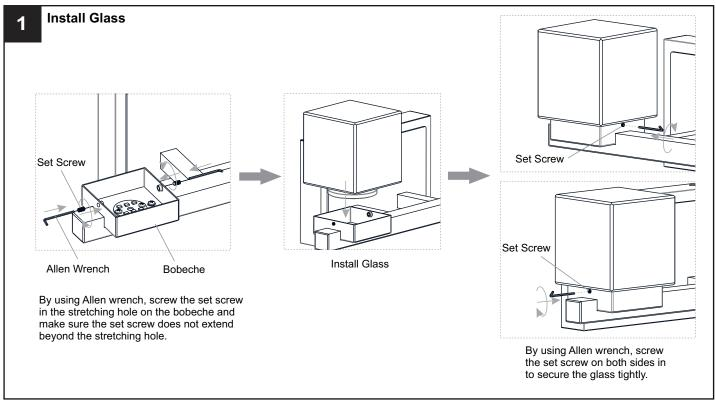
Outlet Box Screw

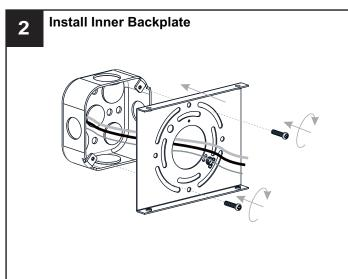


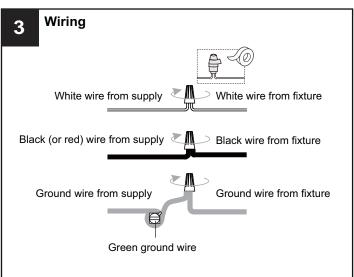


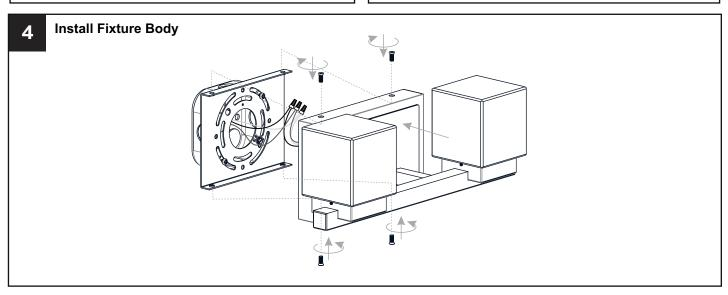












Your installation is now complete! Restore electricity and save this sheet for future reference.