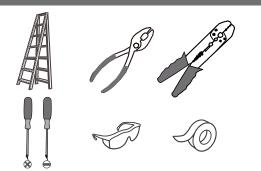


## **Installation Guide** For Style KIR8623C

# **Tools Required**



#### **Light Source**







**BULB SHAPE TYPE A** 

**3 BULBS REQUIRED BULBS NOT INCLUDED** 

### ▲ Warnings and Cautions

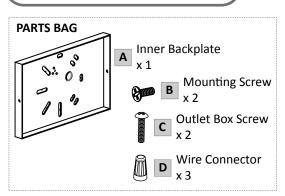
Turn off the electricity at the circuit breaker before installation. Consult a licensed electrician if in doubt about installation.

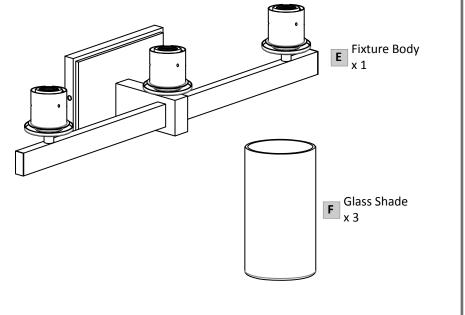
Turn off power to the fixture and allow the bulbs to cool before replacing.

### **Package Contents**

Preparation: Identify and inspect all parts before beginning the installation.

Missing or damaged parts? Contat your original place of purchase.





#### **Table of Contents**

