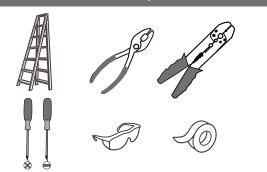


## **Installation Guide** For Style DAL8605EK

# **Tools Required**



### **Light Source**







**TYPE A** 

**1 BULB REQUIRED BULB NOT INCLUDED** 

#### ▲ Warnings and Cautions

Turn off the electricity at the circuit breaker before installation. Consult a licensed electrician if in doubt about installation.

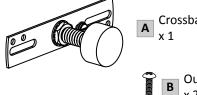
Turn off power to the fixture and allow the bulbs to cool before replacing.

### **Package Contents**

Preparation: Identify and inspect all parts before beginning the installation.

Missing or damaged parts? Contat your original place of purchase.

#### **PARTS BAG**



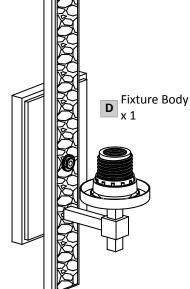
**Crossbar Assembly** 

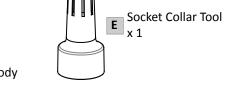


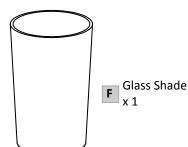
**Outlet Box Screw** 



Wire Connector





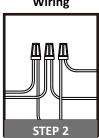


# **Table of Contents**

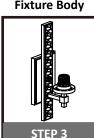
Crossbar




Wiring



**Fixture Body** 





Bulb



