



# Installation Guide For Style COD139MBK

### **Tools Required**



#### **Light Source**



16BULBSREQUIRED BULBSNOTINCLUDED

## Fixture Height Adjustable 20" to 56"

### **⚠** Warnings and Cautions

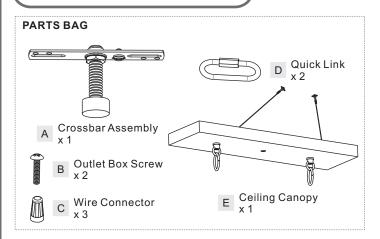
Turn off the electricity at the circuit breaker before installation. Consult a licensed electrician if in doubt about installation.

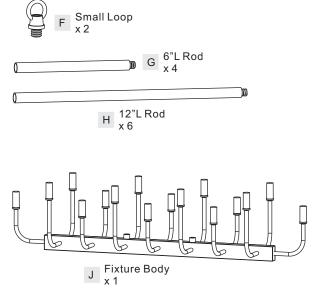
Turn off power to the fixture and allow the bulbs to cool before replacing.

### **Package Contents**

**Preparation**: Identify and inspect all parts before beginning the installation.

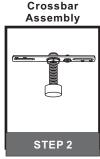
Missing or damaged parts? Contact your original place of purchase.



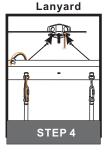


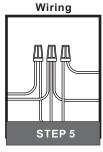
### Table of Contents

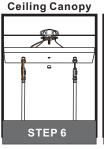




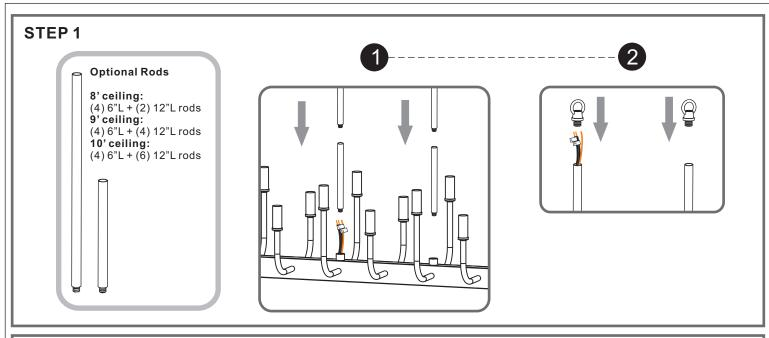


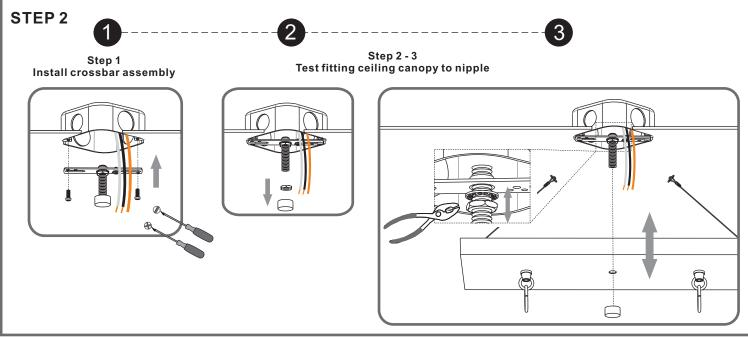


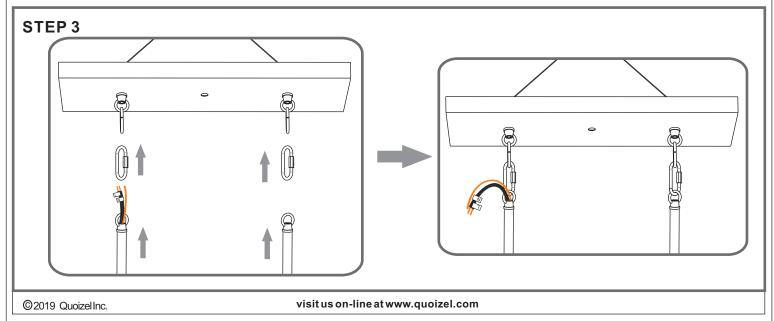












2of4

