## NPR-4SNDSO

4" Pearl LED Square Retrofit Reflector with Square Aperture

Source: 12W LED 1150lm

#### PRODUCT DESCRIPTION

Pearl LED Retrofit series is cULus classified for use in existing IC or Non-IC housings manufactured by Nora and others. The 4" retrofit luminaires deliver over 1150 lumens with deep regressed cone reflector for optimal visual cut-off.

#### **FEATURES**

- Comfort Dim (warm dimming) is available in 850lm only
- 2700K, 3000K, 3500K, 4000K @ 90+ CRI
- Field changeable optics included (Spot, Narrow Flood and Flood - installed)
- Integral dimmable driver
- Includes medium base socket adapter for easy retrofitting in 4" recessed housings
- 5-year limited warranty
- **ENERGY STAR certified**
- cULus classified for wet locations

#### **SPECIFICATION**

Construction: Trims are constructed of heat dissipating, die-cast aluminum. The aluminum die-cast LED heat sink is threaded to fit the trim and transfer heat.

Mounting: Luminaire includes friction blades to mount securely to housing.

#### **OPTICS**

Three field changeable optics (spot, narrow flood and flood) are included with each LED module. Premium 22° and 26° TIR optics are also available.

### **ELECTRICAL**

Input Voltage: 120V

Lumens / Wattage: 1150lm / 12W (850lm w/ Comfort Dim) Color Temperature: 2700K, 3000K, 3500K, 4000K

Color Remdering Index: 90+CRI

Beam Spread: 27° Spot, 37° Narrow Flood, 51° Flood

Operating Temperature: 0°C to 25°C **Lifetime:** 50,000 hours @ L70

**Comfort Dim:** Comfort Dim color tunes the temperature from a bright 3100K, to a romantic and comfortable 2000K on a gradual, even curve. Available in 850lm only.

Dimming: Triac (leading edge) or ELV (trailing edge) Click Here or check complete dimmer list at

NPR-4SNDSQ = Square Reflector with Square Aperture

www.NoraLighting.com in the "Compatibility" page under "Resources" tab

## COMPATIBLE HOUSINGS

Pearl retrofits are compatible with most 4" IC and Non-IC housings by Nora and others.

#### Fire Box

NFBIC-4LMRATA\* ICAT Dedicated LED MFBIC-4INCATA ICAT Line Voltage

New Construction

NSIC-4LMRAT\* Max. Adjustability ICAT Dedicated LED

ICAT Dedicated LED NHIC-4LMRAT\* NHIC-4LMRAT/277\* ICAT Dedicated LFD, 277V

(includes step-down transformer) ICAT Line Voltage NSIC-401QAT AT Line Voltage NS-401QAT NHIC-4G24AT ICAT GU24 <u>Remodel</u>

ICAT Dedicated LED NHRIC-4LMRAT\* NSRIC-404QAT ICAT Line Voltage NSR-404QAT AT Line Voltage

\* Nora Dedicated LED housings are cULus listed for use only with Nora LED Retrofits.

Retrofit: Pearl retrofit series includes medium base screw-socket adapter (NRA-211SM) for retrofitting into existing medium base downlight housings. GU24 socket adapter is available for use with GU24 housings, must specify NRA-212SM.

Accessories: Luminaires can accommodate (1) hex louver and (1) translucent deco collar or opaque snoot, no accessory holder is required, see accessories page.

## LABELS AND LISTINGS

- cULus classified for Wet Locations
- **ENERGY STAR certified**
- RoHS compliant
- 5-Year Limited Warranty
- Certified to the high efficacy requirements of California Title 24 JA8-2022







BB = Black / Black

BW = Black / White

HW = Haze / White

**BZ** = Bronze / Bronze

HN = Haze / Natural Metal

MPW = Matte Powder White

**CHMPW** = Champagne / Matte Powder White


HZMPW = Haze / Matte Powder White







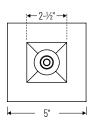


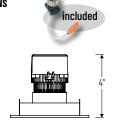


Performance Data			
Part Number	Lumens	CCT	Optic
NPR-4SNDQ30XWW	1156lm	3000K	Spot
NPR-4SNDQ30XWW	1151lm	3000K	Narrow
NPR-4SNDQ30XWW	1137lm	3000K	Flood

Delivered lumens will vary depending on CCT, optic and finish


#### **PRODUCT IMAGES & DIMENSIONS**





### NPR-4SNDSQ

Square Reflector with Square Aperture Non-Adjustable



RR Black Reflector Black Flange





ΒZ Bronze Reflector Bronze Flange

**CHMPW** 

Champagne Haze Reflector Matte Powder White Flange

RW

Black Reflector







Haze Reflector Natural Metal Flange





White Flange

HZMPW Haze Reflector Matte Powder White Flange

MPW Matte Powder White Reflector Matte Powder White Flange



ww White Reflector White Flange



WW = White / White

Example: NPR-4SNDSQ27XWW = 4" Pearl LED Square Retrofit Reflector with Square Aperture, 2700K, White finish

4" Pearl LED Square Retrofit Reflector with Square Aperture



Trim Type

Color Temperature

**27X** = 2700K

**30X** = 3000K

35X = 3500K

40X = 4000K

CDX = Comfort Dim

# **Pearl LED Retrofit Accessories**

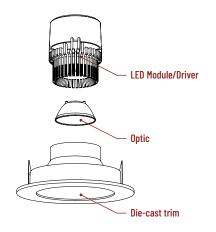
4" Pearl LED Square Retrofit Reflector with Square Aperture

Type
Project
Catalog No.
Notes

#### FIELD CHANGEABLE OPTICS

Pearl luminaires include spot, narrow flood and flood optics. Optics can be changed in the field by removing LED module from die-cast trim. Replacement optics include an optional frosted lens.

Note: Premium TIR optics are not compatible with Comfort Dim LED modules.





Frosted Filter-Optic

NIO-REFL38FR 60° Optic NIO-REFL60FR 73° Optic

Replaces optics that are included with each LED module.



## Premium TIR Optics

 NIO-REFLTIR15
 22° Optic

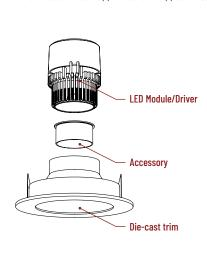
 NIO-REFLTIR25
 26° Optic

Premium TIR (total internal reflection) optics create optimal spot and narrow flood beam spread.

Not compatible with Comfort Dim (CDX) LED module

#### **ACCESSORIES**

Pearl accessories can be added at any point in the design process. Accessories easily install between LED module and die-cast trim. Luminaire will accommodate (1) hex louver and (1) collar accessory, no accessory holder required.





## Translucent Decorative Collar

 NIO-AS14(color)
 %" length

 NIO-AS19(color)
 %" length

 NIO-AS26(color)
 1" length

 Color:
 1" length

AM (amber), BLU (blue), FR (frosted), R (red)

Translucent collars color the aperture with the specified color while producing white general light. Collars are available in different lengths. Use to add interest, create a theme, match a theme or define a space.



## Opaque Collar Snoot

 NIO-AS14(color)
 %" length

 NIO-AS19(color)
 %" length

 NIO-AS26(color)
 T length

 Color:
 " length

Opaque snoot greatly reduces aperture brightness while preserving light output.

MPW (matte powder white), WH (white)



## Hex Cell Louver

NIO-HC Black

Hex cell louver subtly reduces aperture brightness by reducing light output by about 20%.



# **PHOTOMETRICS**

4" Pearl LED Square Retrofit Reflector with Square Aperture

Type

**Project** 

Catalog No.

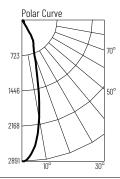
**Notes** 

## **Test Information**

Test Number: NTR1548 Part Number: NPR-4SNDSQ30XXWW Beam Spread: 27° Spot

Lumens: 1156lm Wattage: 11.67W Efficacy: 99pw

CCT / CRI: 3000K / 90 CRI Spacing Criteria (0º-180): 0.46 Spacing Criteria (90º-270): 0.46



# Illuminance at a Distance

Distance from Luminaire	FC at Nadir	Beam Diameter
4'	181fc	2'
6'	80.3fc	2'-11"
8'	45.2fc	3'-11"
10'	28.9fc	4'-11"
12'	20.1fc	5'-11"

#### Zonal Lumen Summary

•		
Zone	Lumens	% Luminaire
0-30	873	75.6
0-40	1037	89.7
0-60	1118	96.8
0-90	1153	99.8
90-180	3	0.2
0-180	1156	100
<u> </u>		

Candela Table		
Candela		
2891		
2675		
1254		
560		
114		
59		

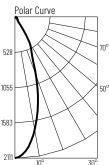
# **Test Information**

Test Number: NTR1549

Part Number: NPR-4SNDSQ30XXWW Beam Spread: 37° Narrow Flood

Lumens: 1151lm Wattage: 11.65W Efficacy: 99pw

CCT / CRI: 3000K / 90 CRI Spacing Criteria (0º-180): 0.62 Spacing Criteria (90º-270): 0.62



## Illuminance at a Distance

Distance from Luminaire	FC at Nadir	Beam Diameter
4'	132fc	2'-8"
6'	58.6fc	4'
8'	33fc	5'-4"
10'	21.1fc	6'-8"
12'	14.7fc	8'

#### Zonal Lumen Summary

Zone	Lumens	% Luminaire
0-30	863	75
0-40	1023	88.8
0-60	1112	96.6
0-90	1148	99.8
90-180	3	0.2
0-180	1151	100

#### Candela Table

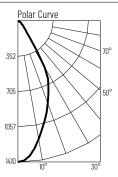
Vertical Angles	Candela
0	2111
5	1993
15	1338
25	600
35	128
45	58

## **Test Information**

Test Number: NTR1550 Part Number: NPR-4SNDSQ30XXWW Beam Spread: 51° Flood

Lumens: 1137lm Wattage: 11.67W Efficacy: 97pw

CCT / CRI: 3000K / 90 CRI Spacing Criteria (0º-180): 0.76 Spacing Criteria (90º-270): 0.76



## Illuminance at a Distance

Distance from Luminaire	FC at Nadir	Beam Diameter
4'	88.1fc	3'-10"
6'	39.2fc	5'-10"
8'	22fc	7'-8"
10'	14.1fc	9'-7"
12'	9.8fc	11'-6"

## Zonal Lumen Summary

Zone	Lumens	% Luminaire
0-30	774	68.1
0-40	994	87.4
0-60	1095	96.3
0-90	1134	99.8
90-180	3	0.2
0-180	1137	100

# Candela Table

Vertical Angles	Candela
0	1410
5	1200
15	1031
25	725
35	212
45	76

## **Lumen Output Multipliers**

Color Temperature: 2700K (0.97), 3000K (1.00), 3500K (1.05), 4000K (1.09)