NPR-4RPHA

4" Pearl LED Round Adjustable Pinhole Retrofit

Source: 12W LED 750lm

PRODUCT DESCRIPTION

Pearl LED Retrofit series is cULus classified for use in existing IC housings manufactured by Nora. The 4" retrofit luminaires deliver up to 550 lumens with 2" pinhole to focus the beam spread through small opening. Available in fixed downlight or adjustable.

FEATURES

- · Comfort Dim (warm dimming) is available in 550lm only
- 2700K, 3000K, 3500K, 4000K @ 90+ CRI
- Field changeable optics included (Spot, Narrow Flood and Flood installed)
- Integral dimmable driver
- 5-year limited warranty
- **ENERGY STAR certified**
- cULus classified for damp locations

SPECIFICATION

Construction: Trims are constructed of heat dissipating, die-cast aluminum. The aluminum die-cast LED heat sink is threaded to fit the trim and transfer heat.

Mounting: Trim includes friction blades to mount securely to housing.

Three field changeable optics (spot, narrow flood and flood) are included with each LED module. Premium 22° and 26° TIR optics are also available.

ELECTRICAL

Input Voltage: 120V

Lumens / Wattage: 750lm / 12W (550lm w/ Comfort Dim) Color Temperature: 2700K, 3000K, 3500K, 4000K

Color Rendering Index: 90+CRI

Beam Spread: 27° Spot, 35° Narrow Flood, 45° Flood

Operating Temperature: 0°C to 25°C **Lifetime:** 50,000 hours @ L70

Comfort Dim: Comfort Dim color tunes the temperature from a bright 3100K, to a romantic and comfortable 2000K on a

gradual, even curve. Available in 550lm only. Dimming: Triac (leading edge) or ELV (trailing edge)

Click Here or check complete dimmer list at www.NoraLighting.com in the "Compatibility" page under "Resources" tab

COMPATIBLE HOUSING

Pearl adjustable pinhole retrofit reflectors are compatible with 4" Max. Adjustability IC housing by Nora only.

New Construction

NSIC-4LMRAT Max. Adjustability ICAT Dedicated LED

Accessories: Luminaires can accommodate (1) hex louver and (1) translucent deco collar or opaque snoot, no accessory holder is required, see accessories page.

LABELS AND LISTINGS

- cULus classified for Damp Locations
- **ENERGY STAR certified**
- RoHS compliant
- 5-Year Limited Warranty
- Certified to the high efficacy requirements of California Title 24 JA8-2022















4" Pearl LED Round Adjustable Pinhole Retrofit

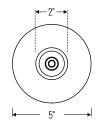
Trim Type	Color Temperature	Finish
NPR-4RPHA = Round Adjustable Pinhole	27X = 2700K	BB = Black / Black
	30X = 3000K	BMPW = Black / Matte Powder White
	35X = 3500K	HZMPW = Haze / Matte Powder White
	40X = 4000K	MPW = Matte Powder White
	CDX = Comfort Dim	WW = White

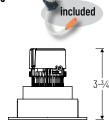
Type **Project** Catalog No. Notes

Performance Data			
Part Number	Lumens	CCT	Optic
NPR-4RPHA30XWW	747lm	3000K	Spot
NPR-4RPHA30XWW	730lm	3000K	Narrow
NPR-4RPHA30XWW	690lm	3000K	Flood

Delivered lumens will vary depending on CCT, optic and finish

PRODUCT IMAGES & DIMENSIONS





NPR-4RPHA

Round Adjustable Pinhole 20° Adjustable (varies by housing) * For maximum adjustment use NSIC-4LMRAT *





Black Pinhole Black Flange

BMPW Black Pinhole Matte Powder White Flange





HZMPW Haze Pinhole Matte Powder White Flange

MPW Matte Powder White Pinhole Matte Powder White Flange



White Pinhole White Flange

Example: NPR-4RPHA27XWW = 4" Pearl LED Round Adjustable Pinhole Retrofit, 2700K, White finish



Pearl LED Retrofit Accessories

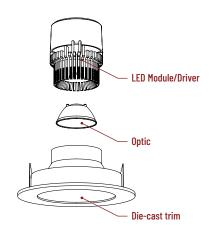
4" Pearl LED Round Adjustable Pinhole Retrofit

Туре	
Project	
Catalog No.	
Notes	

FIELD CHANGEABLE OPTICS

Pearl luminaires include spot, narrow flood and flood optics. Optics can be changed in the field by removing LED module from die-cast trim. Replacement optics include an optional frosted lens.

Note: Premium TIR optics are not compatible with Comfort Dim LED modules.





Frosted Filter-Optic

NIO-REFL38FR 60° Optic NIO-REFL60FR 73° Optic

Replaces optics that are included with each LED module.



Premium TIR Optics

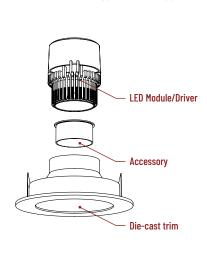
NIO-REFLTIR15 22° Optic NIO-REFLTIR25 26° Optic

Premium TIR (total internal reflection) optics create optimal spot and narrow flood beam spread.

Not compatible with Comfort Dim (CDX) LED module

ACCESSORIES

Pearl accessories can be added at any point in the design process. Accessories easily install between LED module and die-cast trim. Luminaire will accommodate (1) hex louver and (1) collar accessory, no accessory holder required.





Translucent Decorative Collar

 NIO-AS14(color)
 ¾" length

 NIO-AS19(color)
 ¾" length

 NIO-AS26(color)
 1" length

 Color:
 1" length

AM (amber), BLU (blue), FR (frosted), R (red)

Translucent collars color the aperture with the specified color while producing white general light. Collars are available in different lengths. Use to add interest, create a theme, match a theme or define a space.



Opaque Collar Snoot

 NIO-AS14(color)
 5/6" length

 NIO-AS19(color)
 3/4" length

 NIO-AS26(color)
 1" length

 Color:
 1" length

MPW (matte powder white), WH (white)

Opaque snoot greatly reduces aperture brightness while preserving light output.



Hex Cell Louver

NIO-HC Black

Hex cell louver subtly reduces aperture brightness by reducing light output by about 20%.



PHOTOMETRICS

4" Pearl LED Round Adjustable Pinhole Retrofit

Type

Project

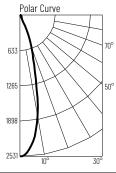
Catalog No.

Notes

Test Information

Test Number: NTR1545 Part Number: NPR-4RPHA30XWW Beam Spread: 27° Spot Lumens: 747lm Wattage: 11.65W

Efficacy: 64pw CCT / CRI: 3000K / 90 CRI Spacing Criteria (0º-180): 0.46 Spacing Criteria (90º-270): 0.46



Illuminance at a Distance

Distance from Luminaire	FC at Nadir	Beam Diameter
4'	158fc	1'-11"
6'	70.2fc	2'-11"
8'	39.5fc	3'-10"
10'	25.3fc	4'-10"
12'	17.6fc	5'-10"

Zonal Lumen Summary

	,	
Zone	Lumens	% Luminaire
0-30	616	82.5
0-40	652	87.3
0-60	703	94.1
0-90	744	99.7
90-180	2	0.3
0-180	747	100

Candela Table


candela rable		
Vertical Angles	Candela	
0	2528	
5	2335	
15	1031	
25	213	
35	56	
45	35	

Test Information

Test Number: NTR1546 Part Number: NPR-4RPHA30XWW Beam Spread: 35° Narrow Flood Lumens: 730Im

Lumens: 730lm Wattage: 11.69W Efficacy: 62pw CCT / CRI: 3000K

CCT / CRI: 3000K / 90 CRI Spacing Criteria (0º-180): 0.58 Spacing Criteria (90º-270): 0.58



Illuminance at a Distance

Distance from Luminaire	FC at Nadir	Beam Diameter
4'	112fc	2'-7"
6'	49.6fc	3'-10"
8'	27.9fc	5'-1"
10'	17.9fc	6'-5"
12'	12.4fc	7'-8"

Zonal Lumen Summary

Zone	Lumens	% Luminaire
0-30	598	81.9
0-40	630	86.2
0-60	685	93.8
0-90	728	99.7
90-180	2	0.3
0-180	730	100

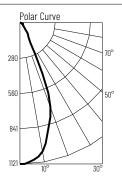
Candela Table

Vertical Angles	Candela
0	1787
5	1715
15	1098
25	259
35	54
45	35

Test Information

Test Number: NTR1547 Part Number: NPR-4RPHA30XWW Beam Spread: 45° Flood Lumens: 690lm Wattage: 11.65W

Efficacy: 59pw CCT / CRI: 3000K / 90 CRI Spacing Criteria (0º-180): 0.76 Spacing Criteria (90º-270): 0.76



Illuminance at a Distance

Distance from Luminaire	FC at Nadir	Beam Diameter
4'	70.1fc	3'-4"
6'	31.1fc	5'
8'	17.5fc	6'-7"
10'	11.2fc	8'-4"
12'	7.8fc	9'-11"

Zonal Lumen Summary

Zone	Lumens	% Luminaire
0-30	516	74.8
0-40	582	84.3
0-60	640	92.8
0-90	688	99.7
90-180	2	0.3
0-180	690	100

Candela Table

Vertical Angles	Candela
0	1121
5	1097
15	874
25	357
35	103
45	39

Lumen Output Multipliers

Color Temperature: 2700K (0.97), 3000K (1.00), 3500K (1.05), 4000K (1.09)