NIOP-2RCY 2" iPOINT Cylinder Monopoint Source: 14W LED 1000lm

PRODUCT DESCRIPTION

The iPOINT LED monopoint is the newest addition to the lolite family. iPOINT luminaires require an lolite housing, allowing the fixture to maintain a minimal canopy and sleek appearance. iPOINT fixtures produce from 1000 lumens at 4000K / 90+ CRI. Similar to lolite reflectors, each iPOINT includes spot, narrow flood and flood optics which can be easily changed in the field. iPOINT is available in Cylinder or Cone styles in black or matte powder white. iPOINT luminaires can be dimmed with Triac, ELV, 0-10V or Lutron Hi-lume EcoSystem.

FEATURES

- Small appearance resembles a monopoint fixture
- LED COB technology
- Field changeable optics (three included)
- 5-Year limited warranty

SPECIFICATION

Construction: Low voltage luminaires are constructed of die-cast aluminum to dissipate heat. Fixtures' stem allows for vertical adjustment up to 85° and 359° rotation.

Mounting: Luminaires includes friction blades to mount securely to housing.

Field Changeable Optics: Each luminaire includes a spot, narrow flood and flood (pre-installed) optics. Fixture includes suction cup to assist in optic replacement.

Finishes: iPOINT is available in matte powder white or black. Matte powder white luminaire includes black insert for an additional appearance.

ELECTRICAL

Lumens: 1000lm (varies by finish and optic) Color Temperature: 4000K Color Rendering Index: 90+CRI Beam Spread: 27° Spot, 34° Narrow Flood, 46° Flood Operating Temperature: 0°C to 40°C ambient temperature Lifetime: 50,000 hours @ L70 Dimming: Specified by housing

COMPATIBLE HOUSINGS

Reflectors **require** an lolite housing manufactured by Nora Lighting.

 CATALOG NO.
 DESCRIPTION

 NHIOICD-28
 2" IC Air-Tight New Construction

 NHIOICDCP-28
 2" Chicago Plenum New Construction

 NHRIOIC-28
 2" IC Air-Tight Remodel

LABELS AND LISTINGS

- cULus Listed for Damp Location
- <u>5-Year Limited Warranty</u>
- Certified to the high efficacy requirements of California Title 24 JA8-2022



Туре

Project

Catalog No.

Notes

PRODUCT IMAGES & DIMENSIONS

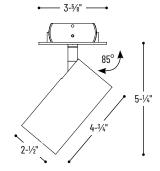


BB Black Interior Black Exterior



shown with black insert

MPW Matte Powder White Interior Matte Powder White Exterior



2" iPOINT Cylinder Monopoint - Dedicated Housing Required

Finish

NIOP-2RCY40XBB = Black Interior / Black Exterior

NIOP-2RCY40XMPW = Matte Powder White Interior / Matte Powder White Exterior

Example: NIOP-2RCY40XMPW = 2" iPOINT Cylinder, 4000K / 90 CRI, Matte Powder White finish



NHIOICD-28 / NHIOICDCP-28

2" lolite IC Air-Tight New Construction Housing Source: 12W or 13W LED

800lm or 1000lm

PRODUCT DESCRIPTION

New construction housing for use in insulated ceilings can be in direct contact with insulation. Air-tight construction provides energy savings by reducing the flow of air through the ceiling. Patented design allows for easy, tool-less removal of the driver.

SPECIFICATION

Housing: 0.040" Aluminum shallow housing can be installed in $\frac{1}{2}$ " ceiling thickness, an extension collar (<u>NIO-2EXTC2</u>) is available for ceiling thickness up to 2".

Patented Driver Assembly: Allows driver to slide out of housing without tools from the room side.

Air Flow Restriction: Meets requirments of Air-Tight (AT) <2CFM (cubic feet per minute) in accordance with ASTM-283 Air-Tight requirements.

Clearance: "IC" Insulated ceiling housings are direct contact rated. Not to be used in direct contact with spray foam insulation.

Bar Hangers: Two 13-3/4" to 24-1/2" adjustable bar hangers with captive nails are included on housing. Bar hangers are parallel to junction box, but can be repositioned 90° perpendicular to junction box if desired. "L"-shaped bar hanger foot to align to bottom of construction joist. A T-bar notch allows for easy installation in a suspended ceiling.

Junction Box: Pre-wired 25 cubic inch 0.064" thick galvanized steel, with seven ½" knockouts, four Romex® pryouts, and snap on covers. All leads are #18AWG wire, the ground wire is connected to the bottom, and quick connectors are supplied on all leads. Maximum of 8 no. 12 AWG through branch circuit conductors suitable for at least 90°C permitted in junction box. Junction box is accessible from the room side through housing opening.

ELECTRICAL	LE3	LE4	LUPEQ	
Input Voltage	120V 120-277V 120/277V			
Input Power	13W 12W 13W			
Power Factor	≥0.90			
Dimming	Triac / FLV	Triac / ELV /	Lutron	
Dimining	IIIdu / LLV	0-10V	EcoSystem	
Operating Temp.	40°C max.			

COMPATIBLE TRIMS & MONOPOINTS

CATALOG NO.	DESCRIPTION
NIOB-2RC	2" Round Adjustable Cone Regress
NIOB-2SC	2" Square Adjustable Cone Regress
NIOB-2RG	2" Round Adjustable Surface Gimbal
NIOB-2SG	2" Square Adjustable Surface Gimbal
NIOB-2RNDC 💩	2" Round Deep Reflector
NIOB-2SNDC 💩	2" Square Deep Reflector
<u>NIOB-2RPH</u> 🌚	2" Round Pinhole
NIOB-2RPHA	2" Round Adjustable Pinhole
NIOB-2RSL	2" Round Adjustable Slot Aperture
<u>NIOB-2RNB</u> 💩	2" Round Bullnose
<u>NIOB-2SNB</u> 💩	2" Square Bullnose
NIOB-2SNDSQ 💩	2" Square Reflector / Square Aperture
NIO-2RTLA	2" Round Trimless Adjustable Reflector
NIO-2RTLNDC	2" Round Trimless Reflector
NIOP-2RCY	2" iPOINT Cylinder
NIOP-2RTC	2" iPOINT Cone

Emergency: Housing can be specified with connections for emergency battery installation. Requires access above the ceiling. Must specify battery with remote test switch separately, <u>NEPK-07LEDUNV</u>. *Note:* Emergency is not compatible with chicago plenum housings.

LABELS AND LISTINGS

- · cULus Listed for Damp Location
- (Wet Location when used with compatible trim)
- ENERGY STAR certified
- 5-Year Limited Warranty
- RoHS Compliant
- FCC compliant
- Patent #D824567S
- Meets or exceeds ASTM-283 Air-Tight requirements



Туре

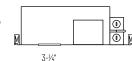
Project

Catalog No.

Notes

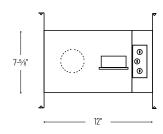
PATENT No. D824567S

PRODUCT IMAGES AND DIMENSIONS



Ceiling Cut-Out

4



Housing Type	Driver / Dimming	Optional Emergency	Description	
NHIOICD-28 = IC Air-Tight	LE3 = 120V input; Triac / ELV dimming LE4 = 120-277V input; Triac / ELV / 0-10V dimming LUPE0 = 120/277V input; Lutron Hi-lume Premier 0.1% EcoSystem with Soft-On, Fade-to-Black (Consult factory)	/PEM = Pre-Wired for Remote Emergency	NEPK-07LEDUNY = Remote Emergency Battery w/Test Switch NIO-2EXTC2 = Ceiling Extension Collar up to 2*	
NHIOICDCP-28 = Chicago Plenum	LE3 = 120V input; Triac / ELV dimming LE4 = 120-277V input; Triac / ELV / 0-10V dimming LUPEQ = 120/277V input; Lutron Hi-lume Premier 0.1% Ed (Consult factory)	coSystem with Soft-On, Fade-to-Black		

Example: NHIOICD-28LE3 = 2" lolite IC Air-Tight New Construction Housing, 120V input; Triac / ELV dimming

NORA

NHRIOIC-28LE4

2" lolite IC Air-Tight Remodel Housing Source: 12W LED 800Im or 1000Im

PRODUCT DESCRIPTION

Dedicated remodel housing for use in insulated ceilings can be in direct contact with insulation. Air-tight construction provides energy savings by reducing the flow of air through the ceiling.

SPECIFICATION

Housing: 0.030 steel can connects to integrated 0.040 steel structural arm with junction box and driver compartment. Integral spring brackets provided. Remodel housing swivels up to 35° depending on ceiling thickness. New construction flat frame available to convert remodel housing, must specify <u>NHIOFK-2</u>.

Air Flow Restriction: Housing has factory installed gaskets to restrict airflow from room into ceiling plenum to <2CFM (cubic feet per minute) in accordance with ASTM-283 Air-Tight requirements.

Clearance: "IC" Insulated ceiling housings are direct contact rated. Not to be used in direct contact with spray foam insulation.

Mounting: Four high-tension tempered steel springs secure remodel housing from ¼" (min) to 5⁄8" (max) thick ceiling. Hole cutout template provided for convenience.

Junction Box: Pre-wired 25 cubic inch 0.064" thick galvanized steel, with five $\frac{1}{2}$ " knockouts and snap on covers. All leads are #18AWG wire, the ground wire is connected to the bottom, and quick connectors are supplied on all leads. Maximum of 4 no. 12 AWG through branch circuit conductors suitable for at least 90°C permitted in junction box.

ELECTRICAL DATA LE4 Input Voltage 120-277V Input Power 12W Power Factor ≥0.90 Dimming Triac / ELV / 0-10V Operating Temperature 25°C max.

COMPATIBLE TRIMS & MONOPOINTS

CATALOG NO.	DESCRIPTION
NIOB-2RC	2" Round Adjustable Cone Regress
NIOB-2SC	2" Square Adjustable Cone Regress
NIOB-2RG	2" Round Adjustable Surface Gimbal
NIOB-2SG	2" Square Adjustable Surface Gimbal
<u>NIOB-2RNDC</u> 🎰	2" Round Deep Reflector
<u>NIOB-2SNDC</u> 🌚	2" Square Deep Reflector
<u>NIOB-2RPH</u> 💿	2" Round Pinhole
NIOB-2RPHA	2" Round Adjustable Pinhole
NIOB-2RSL	2" Round Adjustable Slot Aperture
<u>NIOB-2RNB</u> 🍲	2" Round Bullnose
<u>NIOB-2SNB</u> 🍲	2" Square Bullnose
<u>NIOB-2SNDSQ</u> 🎰	2" Square Reflector / Square Aperture
NIOP-2RCY	2" iPOINT Cylinder
NIOP-2RTC	2" iPOINT Cone

Accessory: New construction flat frame (<u>NHIOFK-2</u>) allows access to junction box from the room side.

LABELS AND LISTINGS

- cULus Listed for Damp Location (Wet Location when used with compatible trim)
- ENERGY STAR certified
- 5-Year Limited Warranty
- RoHS Compliant
- FCC compliant
- Meets or exceeds ASTM-283 Air-Tight requirements

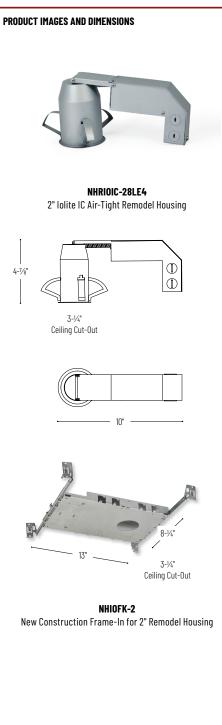




Project

Catalog No.

Notes



2" Iolite IC Air-Tight Remodel Housing - Compatible with NIOB-2 trims	Optional Accessories
Driver / Dimming	Description
NHRIOIC-28LE4 = 120-277V input; 120V Triac / ELV / 0-10V or 277V 0-10V dimming	NHIOFK-2 = 2" New Construction flat frame with bar hangers

Example: NHRIOIC-28LE4 = 2" lolite IC Air-Tight Remodel Housing, 120-277V input; Triac / ELV / 0-10V dimming

ORA⁶⁵⁰⁵ TEL 3 G H T IN G © 202

PHOTOMETRICS

Test Information

Test Number: NTR1485

Beam Spread: 27° Spot

CCT / CRI: 4000K / 90 CRI Spacing Criteria (0º-180): 0.46

Spacing Criteria (90º-270): 0.46

Lumens: 975lm

Wattage: 13.36W

Efficacy: 73lpw

Part Number: NIOP-2RCY40XMPW

2" iPOINT Cylinder Monopoint 1000 lumens

Туре

Project

Beam Diameter

1'-11"

2'-11"

3'-10"

4'-10"

5'-10"

Catalog No.

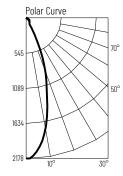
Notes

Zonal Lumei	n Summary		Candela [·]	Ta
Zone	Lumens	% Luminaire	Vertical Angles	
0-30	745	76.4	0	
0-40	809	82.9	5	
0-60	916	93.9	15	
0-90	972	99.7	25	
90-180	3	0.3	35	
0-180	975	100	45	

Candela Table				
Vertical Angles	Candela			
0	2778			
5	2584			
15	1149			
25	467			
35	97			
45	77			

Test Information

Test Number: NTR1486 Part Number: NIOP-2RCY40XMPW Beam Spread: 34° Narrow Flood Lumens: 1006lm Wattage: 13.47W Efficacy: 75lpw CCT / CRI: 4000K / 90 CRI Spacing Criteria (0º-180): 0.56 Spacing Criteria (90º-270): 0.58



Polar Curve

698

1395

2093

2790

Distance from Luminaire	FC at Nadir	Beam Diameter
4	136fc	2'-6"
6'	60.5fc	3'-8"
8'	34fc	4'-11"
10'	21.8fc	6'-2"
12'	15.1fc	7'-5"


Zonal Lumen Summary			
Zone	Lumens	% Luminaire	
0-30	760	75.5	
0-40	821	81.7	
0-60	941	93.6	
0-90	1002	99.7	
90-180	3	0.3	
0-180	1006	100	

Candela Table

Vertical Angles	Candela
0	2178
5	2058
15	1267
25	449
35	97
45	76

Test Information

Test Number: NTRI487 Part Number: NIOP-2RCY40XMPW Beam Spread: 46° Flood Lumens: 1001lm Wattage: 13.37W Efficacy: 75lpw CCT / CRI: 4000K / 90 CRI Spacing Criteria (0º-180): 0.72 Spacing Criteria (90º-270): 0.7



Illuminance at a Distance

Illuminance at a Distance

FC at Nadir

174fc

77.2fc

43.4fc

27.8fc

19.3fc

Distance from

Luminaire

4'

6'

8'

10'

12'

70°

50°

30

0°	Distance from Luminaire	FC at Nadir	Beam Diameter
	4	92.6fc	3'-5"
0°	6'	41.2fc	5'-1"
J-	8'	23.2fc	6'-10"
	10'	14.8fc	8'-6"
	12'	10.3fc	10'-2"

Zonai Lunion Summary		
Zone	Lumens	% Luminaire
0-30	691	69
0-40	803	80.2
0-60	931	92.9
0-90	998	99.6
90-180	4	0.4
0-180	1001	100

Candela Table

Vertical Angles	Candela	
0	1482	
5	1415	
15	1040	
25	631	
35	170	
45	89	

