
# CHIP | FLUSH MOUNT


## 57690 | 57692 | 57694 | 57695 | 57697 | 57699

- Size options: 5," 6.5," 7," and 9"
- Available in 3000k (Made-to-order Color Temperatures available)
- Suitable for Closets according to NEC Section 410.8 & 410.16
- Available in Black (BK), Satin Nickel (SN) and White (WT)
- Dimmable with Triac and ELV Dimmers
- Easy to install: fits in 3-0 and 4-0 Outlet Box
- (pancake and mud ring acceptable) • Pendant light accessory available (sold separately)
- Edge-Lit LED Technology
- Suitable for Wet Location, for use on ceilings outdoor and above showers
- cETLus





Round



Square

### **PRODUCT DESCRIPTION**

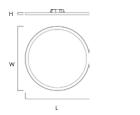
This low profile flush mount is our entry level Wafer. Manufactured of a plastic shell with aluminum backing, the Chip brings all the look of the Wafer at economical pricing for residential applications. The bright and even lighting effect is delivered by edge-lit technology offering an upscale surface mount solution to substitute recessed can lighting.

13.1.27

L

н⊏

W



#### **MEASUREMENTS**

|       |       | WIRE |                          |        |
|-------|-------|------|--------------------------|--------|
| MODEL |       |      | DIMENSION                | LENGHT |
|       | 57690 | RD   | 5.25"W x 0.5"H x 5.25"L  | 8"L    |
|       | 57692 | RD   | 7"W x 1.25"H x 7"L       | 8"L    |
|       | 57694 | RD   | 9" W x 1.25" H x 9"L     | 6''L   |
|       | 57695 | SQ   | 5"W x 0.5"H x 5"L        | 8''L   |
|       | 57697 | SQ   | 6.4"W x 0.5"H x 6.4"L    | 8''L   |
|       | 57699 | SQ   | 8.5" W x 0.75" H x 8.5"L | 8''L   |
|       |       |      |                          |        |

#### LAMPING

|       |                        |     | COL   | LUMENS |              |       |  |
|-------|------------------------|-----|-------|--------|--------------|-------|--|
| MODEL | BULB TYPE              | CRI | TEMP. | DEL    | DIMMABLE     | INPUT |  |
| 57690 | 12W PCB Integrated LED | 90+ | 3000K | 750    | Triac CL/ELV | 120V  |  |
| 57692 | 16W PCB Integrated LED | 90+ | 3000K | 1100   | Triac/ELV    | 120V  |  |
| 57694 | 18W PCB Integrated LED | 90+ | 3000K | 1250   | Triac/ELV    | 120V  |  |
| 57695 | 12W PCB Integrated LED | 90+ | 3000K | 900    | Triac CL/ELV | 120V  |  |
| 57697 | 15W PCB Integrated LED | 90+ | 3000K | 1050   | Triac CL/ELV | 120V  |  |
| 57699 | 18W PCB Integrated LED | 90+ | 3000K | 1250   | Triac CL/ELV | 120V  |  |

Always consult a qualified electrician before installing any lighting product



WESTERN DISTRIBUTION CENTER (HEADQUARTER) 253 NORTH VINELAND AVE I CITY OF INDUSTRY, CA 91746

EASTERN DISTRIBUTION CENTER 101 GARDNER PARK | PEACHTREE CITY, GA 30269

P. 626.956.4200 | F. 626.956.4225 | maximlighting.com

## FINISHES OPTIONS:

| Satin Nickel (SN)  |
|--|
| White (WT)   |
| Black (BK)   |
| MATERIAL:<br>Polycarbonate + Steel   |
| GLASS:<br>White  |
| <b>AVAILABLE SIZE:</b><br>5"   6.5"   7"   9"                                      |
| RATINGS:<br>cETLus<br>Wet Location<br>Title 24 JA8 Compliant<br>Energy Star<br>ADA |
| I I I I I I I I I I I I I I I I I I I  |
|  |

INSTALL UP/DOWN: UP RATED LIFE: 50,000 hours OPERATING TEMPERATURE: -20°C (-4°F), 40°C (104°F)