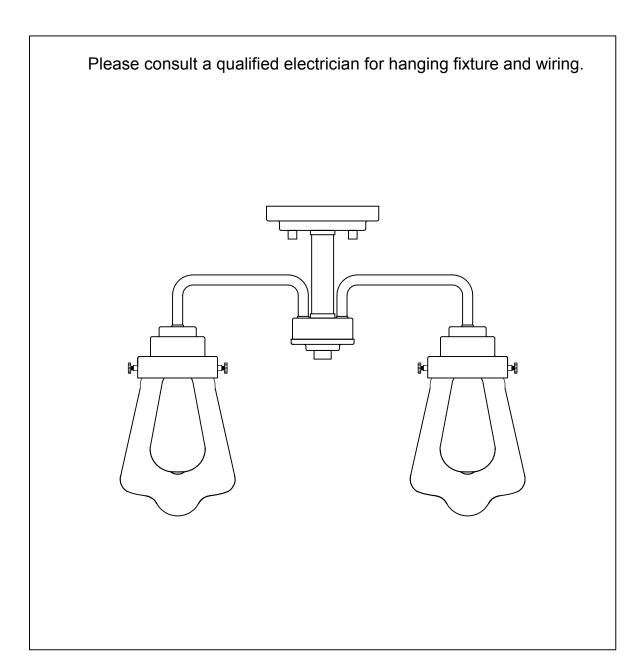
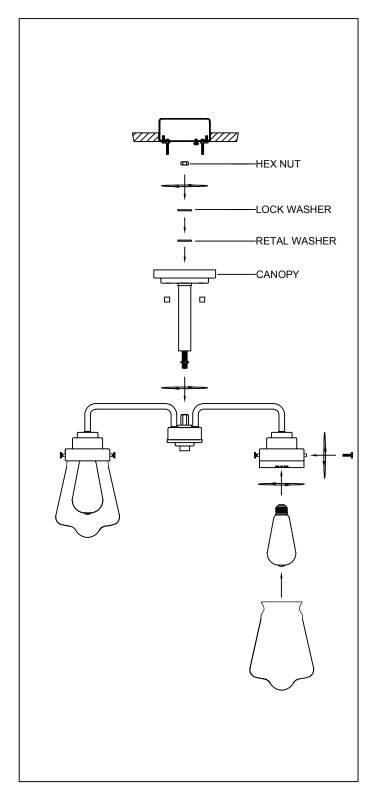


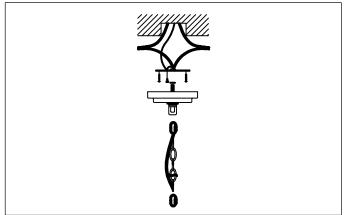
PRODUCT NAME: Cape Cod 3-Light Flush Mount ITEM NUMBER: 11330CLWZ



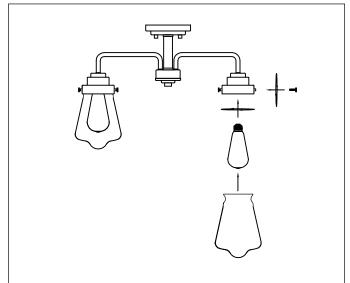
Bulb (not included): 3*60W E26 Bulbs

Locate all hardware & components before discarding packaging





- 1. Attach rigid stem with top loop to the body of the fixture.
- 2. Remove mounting bracket from fixture and install to electrical box.
- 3. Run wire through top loop and install.
- 4. Wire fixture to wires in outlet box. Copper wire is for Ground.



- 5.Install 3 max 60W E26 bulbs into socket.
- 6. Use locking screws to secure glass to cup.