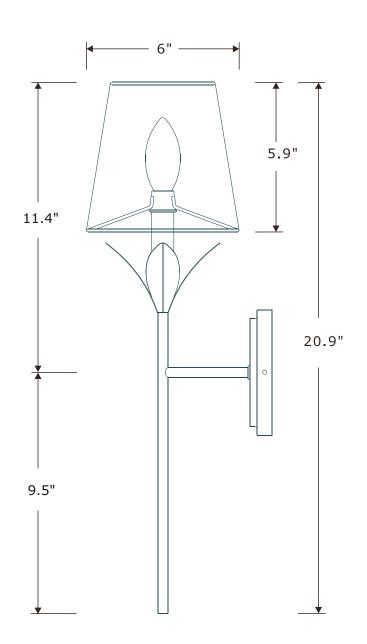





ASSEMBLY INSTRUCTION MODEL # 531-GA





All electrical components must be installed by a licensed electrician in accordance with the National Electric Code and the appropriate local electrical codes.



You will need 1 - Candelabra Base Bulb 40 Watts Recommended 60 Watts Max. USE LED BULBS FOR EXTENDED USE

How to Install

1. Install the mounting plate onto the outlet box.

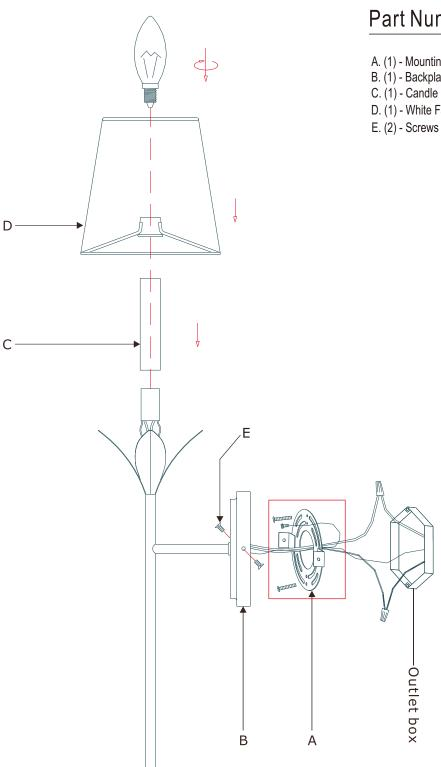
THIS FIXTURE IS DRY RATED

- 2. Place the backplate over the mounting plate and secure with the screws.
- Place the candle sleeve over the socket and slide the fabric shade over the candle sleeve.
- 4. Install the bulb onto the socket.





PART NUMBER MODEL # 531-GA



Part Number

- A. (1) Mounting Hardware
- B. (1) Backplate(W4.9", H0.9") #XRE531GABKP4.9IN "
- C. (1) Candle Sleeve(W0.87",H3.9") #XRE531GACDL0.87IN
- D. (1) White Fabric Shade #XRE531SHA6IN