

TAO 10





SPECIFICATIONS:

DESCRIPTION

Cord-hung, cable-hung or stem-mount pendant with handcrafted glass diffuser.

LAMPING

Standard: 100W A19 120V incandescent, suitable for dimming, not included. **CFL:** 26W 4-Pin CFL with non-dimming electronic ballast. 120V, lamp not included.

GU24 CFL: Self-ballasted GU24 lampholders. 26W max, 120V, lamp not included. **LED:** 10W GU24 LED Lamp 120V, dimmable, included.

DIFFUSER

Shade shall be handcrafted glass of various decors. 5.125" Dia. x 10.75" H **Opening sizes:** 58mm min. (top), 119mm min. (bottom), 3x7mm holes.

SUSPENSION

Cord-hung: 10' SVT-type cord, complete with 5" decorative sleeve at the socketholder. Jacket coordinates with metal finish. Available on 1, 3 or 6 light canopies, shown on next page. Plated stamped steel construction. Bronze or Satin Nickel.

Cable-hung: 1x 10' aircraft-quality stainless steel cable support with 10' AWM-type cord. Jacket coordinates with metal finish. 5" Dia. dome canopy is plated stamped steel. Bronze or Satin Nickel.

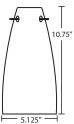
Stem-mount: 4 connectable stem sections (3", 6", 12" and 18" lengths), 10' max. 5" Dia. canopy (with swivel) and stem sections are plated steel. Bronze or Satin Nickel.

MOUNTING

Installs directly to a 4" octagonal ceiling box. Suitable for sloped ceilings.

LABELS

UL or ETL Listed. Suitable for Damp Locations (interior use only). Consult factory concerning lower wattage labeling for energy requirements.





For ordering information, see next page

All dimensions provided are nominal. Allowance must be made for dimensional tolerance in handcrafted glasses.

REV 10/14



TAO 10 SHOWN IN OPAL MATTE (151207) & VANILLA MATTE (1512VM)



TAO 10

120V PENDANTS

ORDERING:

CONNECTION	- GLASS OPTIONS		LAMP OPTIONS		- ME	- METAL FINISH		- OPTIONS	
Cord Fixture	151207	Opal Matte	(blank)	100W A19 Inca	an BR	Bronze	L	15' cord	
1JC 1 Lt. Dome	1512CH	Cherry	H1	26W Quad 120	V SN	Satin Nickel	LW	Low wattage	
1JT 1 Lt. Flat	1512CM	Cobalt Blue Matte	Q1	26W Quad 277	VV			labeling	
	1512HV	Halva	GU24	26W GU24 120	VC				
Cable Fixture	1512KR	Chalk	LED	10W LED 120V	Ι,				
1KX 1 Lt. Dome	15120K	0ak		dimmable					
	1512RM	Ruby Matte							
Stem Fixture	1512TN	Titan							
1TT 1 Lt. Flat	1512VM	Vanilla Matte	Ex. 1JC-15120K-SN						
			Tao 10 Pendant w/ Oak Glass,						
					Satin N	ickel Finish			

LED 120V PENDANTS:

• Internal driver integrated in the lamp, GU24 base

- Total power of only 10 watts
- · Dimmable with a standard dimmer
- Rated life: 30,000 hours
- Frosted acrylic diffuser
- 800 lumens
- CCT: 2800° Kelvin
- CRI: 80+

ACCESSORIES:

ADDITIONAL STEM SECTIONS:

Additional connecting stems are available to increase overall length, up to 10' max. Telescoping adjustable section allows up to 3" movement.

T20A-SN or T20A-BR Adj. Section T203-SN or T203-BR 3" Section T206-SN or T206-BR 6" Section T212-SN or T212-BR 12" Section T218-SN or T218-BR 18" Section

LONGER CORD LENGTHS:

Longer cord length of 15' available. Add an " $\boldsymbol{\mathsf{L}}$ " to the end of the item number, i.e. 1JC-169707-SNL.

CORD SLEEVES:

If concealing the cord is desired, order our 0.25" dia. metal sleeves. Each sleeve is 18" long and may be field cut.

T118-SN Satin Nickel T118-BR Bronze

STEMHOOKS:

Suspension hooks allow cord drops to be placed wherever desired. Suitable for sloped ceilings.

T103BR Bronze T103SN Satin Nickel

HOW TO ORDER A MULTILIGHT FIXTURE

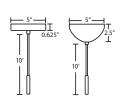
To order, simply place the 3 character multilight code (shown to the *right*) as the cord fixture option:

Example: 3BC-493007-SN 3 Light round, Copa Opal glass, Satin Nickel finish

Project Information:

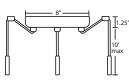
PENDANT OPTIONS:

MONOPOINT PENDANT CANOPY



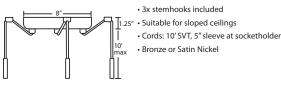
- Flat or Dome Canopy styles. Dome style allows adjustment without cutting cord. Suitable for sloped ceilings Cord: 10' SVT, 5" sleeve at socketholder (V Series utilizes SJT-type)
- Bronze or Satin Nickel

3BB or 3JB 3 LIGHT LINEAR CANOPY

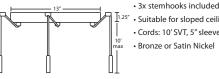


- · 2x stemhooks included Suitable for sloped ceilings
- Cords: 10' SVT, 5" sleeve at socketholder Bronze or Satin Nickel

3BC or 3JC 3 LIGHT ROUND CANOPY

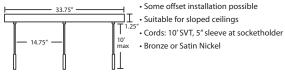


3BW or 3JW 3 LIGHT LARGE ROUND CANOPY

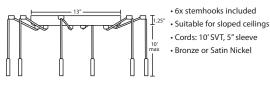


- ^I.₂₅[™] Suitable for sloped ceilings Cords: 10' SVT, 5" sleeve at socketholder
 - Bronze or Satin Nickel

3BV or 3JV 3 LIGHT BAR CANOPY



6BC or 6JC 6 LIGHT ROUND CANOPY



CABLE-HUNG PENDANT

- 1x 10' aircraft-guality stainless steel cable
- Suitable for sloped ceilings
- 1x lampholder
 - · 4-pin CFL options available Cord: 10' AWM-type provided
 - Bronze or Satin Nickel

STEM PENDANT



 Swivel at canopy, suitable for sloped ceilings Includes telescoping section plus 4 connectable stem sections, (1x 3", 1x 6", 1x 12", 1x 18"), 10' max