

SPIRIT 8 / 10

120V PENDANTS

location:

SPECIFICATIONS:

DESCRIPTION

Cord-hung or stem-mount pendant with handcrafted glass diffuser.

LAMPING

Standard: 60W Medium-based 120V, suitable for dimming, lamp not included.
Edison: 40W Edison Filament Medium-based, 120V, lamp included.
Plumen: 9W Plumen CFL Medium-based, 120V, lamp included.
LED Edison: 4W Replaceable A-Style LED Edison lamp, 120V, dimmable, 2200°K CCT, 309 lumens, 15,000 hours. Lamp included.

DIFFUSER

Shade shall be handcrafted glass of various decors. **Spirit 8:** 8.5" Dia. x 6.25" H **Spirit 10:** 10.625" Dia. x 8.25" H

SUSPENSION

Cord-hung: 10' SVT-type cord, complete with 5" decorative sleeve at the socketholder. Jacket coordinates with metal finish. Available on 1, 3 or 6 light canopies, shown on next page. Plated stamped steel construction. Bronze or Satin Nickel.

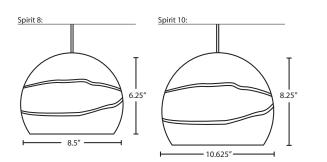
Stem-mount: 4 connectable stem sections (3", 6", 12" and 18" lengths), 10' max. 5" Dia. canopy (with swivel) and stem sections are plated steel. Bronze or Satin Nickel.

MOUNTING

Installs directly to a 4" octagonal ceiling box. Suitable for sloped ceilings.

LABELS

UL or ETL Listed. Suitable for Damp Locations (interior use only). Consult factory concerning lower wattage labeling for energy requirements.





SPIRIT 8 CLEAR (SPIR8CL) & SPIRIT 10 CLEAR/SMOKE (SPIR10SC)



For ordering information, see next page

All dimensions provided are nominal. Allowance must be made for dimensional tolerance in handcrafted glasses.

REV 3/16



SPIRIT 8 / 10

120V PENDANTS

ORDERING:

CONNECTION	SHADE OPTIONS	- LAMP OPTIONS	- METAL FINISH
Pendant Fixtures	SPIR8CL 8" Clear	(blank) 60W Incan	BR Bronze
1JC Dome Canopy	SPIR8SC 8" Clear/Smoke	EDI 40W Edison	SN Satin Nickel
1JT Flat Canopy	SPIR8SM 8" Smoke	PLU 9W Plumen	
		EDIL 4W LED Edison	

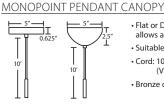
Stem Fixtures 1TT Flat Canopy

CONNECTION	- SHADE OPTIONS	- LAMP OPTIONS	- METAL FINISH
Pendant Fixtures	SPIR10CL 10" Clear	(blank) 60W Incan	BR Bronze
1JC Dome Canopy	SPIR10SC 10" Clear/Smoke	EDI 40W Edison	SN Satin Nickel
1JT Flat Canopy	SPIR10SM 10"Smoke	PLU 9W Plumen	
		EDIL 4W LED Edison	
Stem Fixtures			

1TT Flat Canopy

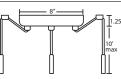
Ex. 1JT-SPIR8CL-SN Spirit 8 Glass Pendant, Clear, Satin Nickel Finish

PENDANT OPTIONS:



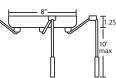
- · Flat or Dome Canopy styles. Dome style allows adjustment without cutting cord.
- Suitable for sloped ceilings
- Cord: 10' SVT, 5" sleeve at socketholder (V Series utilizes SJT-type)
- Bronze or Satin Nickel

3BB or 3JB 3 LIGHT LINEAR CANOPY



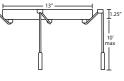
- · 2x stemhooks included Suitable for sloped ceilings
- Cords: 10' SVT, 5" sleeve at socketholder
- Bronze or Satin Nickel

3BC or 3JC 3 LIGHT ROUND CANOPY



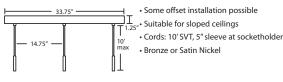
- · 3x stemhooks included 1.25" • Suitable for sloped ceilings Cords: 10' SVT, 5" sleeve at socketholder
 - Bronze or Satin Nickel

3BW or 3JW 3 LIGHT LARGE ROUND CANOPY

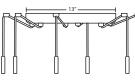


- · 3x stemhooks included Suitable for sloped ceilings Cords: 10' SVT, 5" sleeve at socketholder
- Bronze or Satin Nickel

3BV or 3JV 3 LIGHT BAR CANOPY



6BC or 6JC 6 LIGHT ROUND CANOPY



- 6x stemhooks included Suitable for sloped ceilings
- Cords: 10' SVT, 5" sleeve
- Bronze or Satin Nickel

STEM PENDANT



- · Swivel at canopy, suitable for sloped ceilings Includes telescoping section plus 4 connectable
- stem sections, (1x 3", 1x 6", 1x 12", 1x 18"), 10' max

Bronze or Satin Nickel

HOW TO ORDER A MULTILIGHT FIXTURE

To order, simply place the 3 character multilight code (shown *above*) as the cord fixture option:

Example: 3BC-493007-SN

3 Light round, Copa Opal glass, Satin Nickel finish pg. 63 of the catalog

ACCESSORIES:

ADDITIONAL STEM SECTIONS:

Additional connecting stems are available to increase overall length, up to 10' max. Telescoping adjustable section allows up to 3" movement.

T20A-SN or T20A-BR	Adj. Section
T203-SN or T203-BR	3" Section
T206-SN or T206-BR	6" Section
T212-SN or T212-BR	12" Section
T218-SN or T218-BR	18" Section

LONGER CORD LENGTHS:

Longer cord length of 15' available. Add an " $\boldsymbol{\mathsf{L}}$ " to the end of the item number, i.e. 1JC-169707-SNL.

Project Information:

CORD SLEEVES:

If concealing the cord is desired, order our 0.25" dia. metal sleeves. Each sleeve is 18" long and may be field cut. T118-SN Satin Nickel T118-BR Bronze

STEMHOOKS:

Suspension hooks allow cord drops to be placed wherever desired. Suitable for sloped ceilings. T103BR Bronze

T103SN Satin Nickel

Besa Lighting Co., Inc. • 6695 Taylor Rd. • Blacklick, OH 43004 • tel 614-762-8900 • fax 614-762-8901 • www.besalighting.com