

# NILES

# 120V PENDANTS

# **SPECIFICATIONS:**

#### DESCRIPTION

Cord-hung or stem-mount pendant with handcrafted bubbled glass diffuser.

#### LAMPING

Standard: 60W T10 Medium-based 120V, suitable for dimming, not included.
Edison: 40W Edison Filament Medium-based, 120V, lamp included.
LED Edison: 4W Replaceable LED Edison T10 lamp, 120V, dimmable, lamp included.

### DIFFUSER

Shade shall be handcrafted glass of various decors. 9.5" Dia. x 9" H May also feature inner Opal Cylinder.

### SUSPENSION

**Cord-hung:** 10' SVT-type cord, complete with 5" decorative sleeve at the socketholder. Jacket coordinates with metal finish. Available on 1, 3 or 6 light canopies, shown on next page. Plated stamped steel construction. Bronze or Satin Nickel.

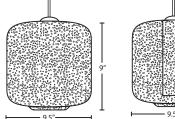
**Stem-mount:** 4 connectable stem sections (3", 6", 12" and 18" lengths), 10' max. 5" Dia. canopy (with swivel) and stem sections are plated steel. Bronze or Satin Nickel.

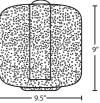
## MOUNTING

Installs directly to a 4" octagonal ceiling box. Suitable for sloped ceilings.

#### LABELS

UL or ETL Listed. Suitable for Damp Locations (interior use only). Consult factory concerning lower wattage labeling for energy requirements.







CLEAR BUBBLE (NILES10CL) & AMBER BUBBLE/OPAL (NILES10AO) IN BRONZE FINISH



#### For ordering information, see next page

All dimensions provided are nominal. Allowance must be made for dimensional tolerance in handcrafted glasses.

**REV 3/16** 



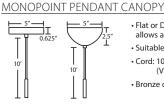
# NILES

# **ORDERING:**

CONNECTION -	GLASS OPTIONS	- LAMP OPTIONS	- METAL FINISH
Pendant Fixtures	NILES10AM Amber Bubble	(blank) 60W T10 Incan	BR Bronze
1JC Dome Canopy	NILES10BL Blue Bubble	EDI 40W Edison T12	SN Satin Nickel
1JT Flat Canopy	NILES10CL Clear Bubble	EDIL 4W LED T10	
	NILES10SM Smoke Bubble		
Stem Fixtures	NILES10A0 Amber Bubble/Opal		
1TT Flat Canopy	NILES10BO Blue Bubble/Opal		
	NILES10C0 Clear Bubble/Opal	Ex. 1JT-NILES10CL-SN	
	NILES10SO Smoke Bubble/Opal	Niles 10 Pendant, Clear Bubble Glass, Satin Nickel Finish	

# **120V PENDANTS**

# **PENDANT OPTIONS:**



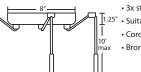
- · Flat or Dome Canopy styles. Dome style allows adjustment without cutting cord.
- Suitable for sloped ceilings
- Cord: 10' SVT, 5" sleeve at socketholder (V Series utilizes SJT-type)
- Bronze or Satin Nickel

#### **3BB or 3JB** 3 LIGHT LINEAR CANOPY



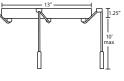
- · 2x stemhooks included Suitable for sloped ceilings
- Cords: 10' SVT, 5" sleeve at socketholder
- Bronze or Satin Nickel

#### **3BC or 3JC** 3 LIGHT ROUND CANOPY



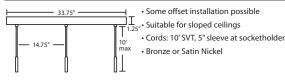
- · 3x stemhooks included 1.25" • Suitable for sloped ceilings
  - Cords: 10' SVT, 5" sleeve at socketholder
  - Bronze or Satin Nickel

### **3BW or 3JW** 3 LIGHT LARGE ROUND CANOPY

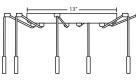


- · 3x stemhooks included Suitable for sloped ceilings
- Cords: 10' SVT, 5" sleeve at socketholder
- Bronze or Satin Nickel

## **3BV or 3JV** 3 LIGHT BAR CANOPY



#### 6BC or 6JC 6 LIGHT ROUND CANOPY



- 6x stemhooks included Suitable for sloped ceilings
- Cords: 10' SVT, 5" sleeve
- Bronze or Satin Nickel

#### STEM PENDANT



- · Swivel at canopy, suitable for sloped ceilings Includes telescoping section plus 4 connectable
- stem sections, (1x 3", 1x 6", 1x 12", 1x 18"), 10' max

Bronze or Satin Nickel

## **HOW TO ORDER A MULTILIGHT FIXTURE**

To order, simply place the 3 character multilight code (shown *above*) as the cord fixture option:

#### Example: 3BC-493007-SN

3 Light round, Copa Opal glass, Satin Nickel finish pg. 63 of the catalog

# **ACCESSORIES:**

#### **ADDITIONAL STEM SECTIONS:**

Additional connecting stems are available to increase overall length, up to 10' max. Telescoping adjustable section allows up to 3" movement.

T20A-SN or T20A-BR	Adj. Section
T203-SN or T203-BR	3" Section
T206-SN or T206-BR	6" Section
T212-SN or T212-BR	12" Section
T218-SN or T218-BR	18" Section

#### LONGER CORD LENGTHS:

Longer cord length of 15' available. Add an " $\boldsymbol{\mathsf{L}}$  " to the end of the item number, i.e. 1JC-169707-SNL.

#### **Project Information:**

# CORD SLEEVES:

If concealing the cord is desired, order our 0.25" dia. metal sleeves. Each sleeve is 18" long and may be field cut. T118-SN Satin Nickel T118-BR Bronze

#### STEMHOOKS:

Suspension hooks allow cord drops to be placed wherever desired. Suitable for sloped ceilings. T103BR Bronze

T103SN Satin Nickel