

MIRA

120V PENDANTS

SPECIFICATIONS:

DESCRIPTION

Cord-hung or stem-mount pendant with handcrafted glass diffuser.

LAMPING

Standard: 60W T10 120V, not included. Edison: 40W Edison Filament Medium-based, 120V, lamp included.

DIFFUSER

Shade shall be handcrafted glass of various decors.10" Dia. x 7.75" H

SUSPENSION

Cord-hung: 10' SVT-type cord, complete with 5" decorative sleeve at the socketholder. Jacket coordinates with metal finish. Available on 1, 3 or 6 light canopies, shown on next page. Plated stamped steel construction. Bronze or Satin Nickel.

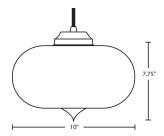
Stem-mount: 4 connectable stem sections (3", 6", 12" and 18" lengths), 10' max. 5" Dia. canopy (with swivel) and stem sections are plated steel. Bronze or Satin Nickel.

MOUNTING

Installs directly to a 4" octagonal ceiling box. Suitable for sloped ceilings.

LABELS

UL or ETL Listed. Suitable for Damp Locations (interior use only). Consult factory concerning lower wattage labeling for energy requirements.





MIRA SHOWN IN AMBER (MIRAAM)



For ordering information, see next page

All dimensions provided are nominal. Allowance must be made for dimensional tolerance in handcrafted glasses.

REV 10/14

location:



MIRA **120V PENDANTS**

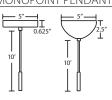
ORDERING:

CONNECTION -	GLASS OPTIONS	- LAMP OPTIONS	- METAL FINISH	OPTIONS
Cord Fixture 1JC 1 Lt. Dome 1JT 1 Lt. Flat	MIRAAM Amber MIRACL Clear MIRATM Transmirro	(blank) 60W T10 Incan EDI 40W Edison r	BR Bronze SN Satin Nickel	L 15' cord LW Low wattage labeling

Stem Fixture 1TT 1 Lt. Flat

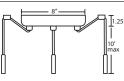
> **Ex. 1JT-MIRACL-SN** Mira Pendant w/ Clear Glass, Satin Nickel Finish

PENDANT OPTIONS:



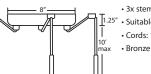
- · Flat or Dome Canopy styles. Dome style allows adjustment without cutting cord.
- Cord: 10' SVT, 5" sleeve at socketholder
- Bronze or Satin Nickel

3BB or 3JB 3 LIGHT LINEAR CANOPY



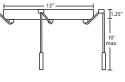
- · 2x stemhooks included Suitable for sloped ceilings
- Cords: 10' SVT, 5" sleeve at socketholder
- Bronze or Satin Nickel

3BC or 3JC 3 LIGHT ROUND CANOPY



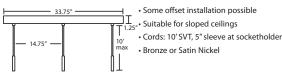
- · 3x stemhooks included 1.25" • Suitable for sloped ceilings
 - Cords: 10' SVT, 5" sleeve at socketholder
 - Bronze or Satin Nickel

3BW or 3JW 3 LIGHT LARGE ROUND CANOPY

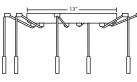


- · 3x stemhooks included Suitable for sloped ceilings Cords: 10' SVT, 5" sleeve at socketholder
- Bronze or Satin Nickel

3BV or 3JV 3 LIGHT BAR CANOPY



6BC or 6JC 6 LIGHT ROUND CANOPY



- 6x stemhooks included
- Suitable for sloped ceilings
- Cords: 10' SVT, 5" sleeve
- Bronze or Satin Nickel

STEM PENDANT



- · Swivel at canopy, suitable for sloped ceilings Includes telescoping section plus 4 connectable
- stem sections, (1x 3", 1x 6", 1x 12", 1x 18"), 10' max

Bronze or Satin Nickel

HOW TO ORDER A MULTILIGHT FIXTURE

To order, simply place the 3 character multilight code (shown *above*) as the cord fixture option:

Example: 3BC-493007-SN

3 Light round, Copa Opal glass, Satin Nickel finish pg. 63 of the catalog

ACCESSORIES:

ADDITIONAL STEM SECTIONS:

Additional connecting stems are available to increase overall length, up to 10' max. Telescoping adjustable section allows up to 3" movement.

T20A-SN or T20A-BR	Adj. Section
T203-SN or T203-BR	3" Section
T206-SN or T206-BR	6" Section
T212-SN or T212-BR	12" Section
T218-SN or T218-BR	18" Section

LONGER CORD LENGTHS:

Longer cord length of 15' available. Add an " $\boldsymbol{\mathsf{L}}$ " to the end of the item number, i.e. 1JC-169707-SNL.

Project Information:

CORD SLEEVES:

If concealing the cord is desired, order our 0.25" dia. metal sleeves. Each sleeve is 18" long and may be field cut. T118-SN Satin Nickel T118-BR Bronze

STEMHOOKS:

Suspension hooks allow cord drops to be placed wherever desired. Suitable for sloped ceilings. T103BR Bronze

T103SN Satin Nickel

Besa Lighting Co., Inc. • 6695 Taylor Rd. • Blacklick, OH 43004 • tel 614-475-7046 • fax 614-475-7048 • www.besalighting.com

MONOPOINT PENDANT CANOPY

Suitable for sloped ceilings

- (V Series utilizes SJT-type)