

LUNA

120V PENDANTS

SPECIFICATIONS:

DESCRIPTION

Cord-hung, cable-hung or stem-mount pendant with handcrafted glass diffuser.

LAMPING

Standard: 100W A19 120V incandescent, suitable for dimming, not included. **CFL:** 26W 4-Pin CFL with non-dimming electronic ballast. 120V, lamp not included.

GU24 CFL: Self-ballasted GU24 lampholders. 26W max, 120V, lamp not included. **LED:** 10W GU24 LED Lamp 120V, dimmable, included.

DIFFUSER

Shade shall be handcrafted glass of various decors. 10.625" Dia. x 8.25" H **Opening sizes:** 44mm top.

SUSPENSION

Cord-hung: 10' SVT-type cord, complete with 5" decorative sleeve at the socketholder. Jacket coordinates with metal finish. Available on 1, 3 or 6 light canopies, shown on next page. Plated stamped steel construction. Bronze or Satin Nickel.

Cable-hung: 1x 10' aircraft-quality stainless steel cable support with 10' AWM-type cord. Jacket coordinates with metal finish. 5" Dia. dome canopy is plated stamped steel. Bronze or Satin Nickel.

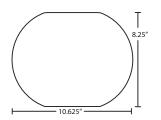
Stem-mount: 4 connectable stem sections (3", 6", 12" and 18" lengths), 10' max. 5" Dia. canopy (with swivel) and stem sections are plated steel. Bronze or Satin Nickel.

MOUNTING

Installs directly to a 4" octagonal ceiling box. Suitable for sloped ceilings.

LABELS

UL or ETL Listed. Suitable for Damp Locations (interior use only). Consult factory concerning lower wattage labeling for energy requirements.





location:

LUNA SHOWN IN CARRERA (477619) & OPAL-FROST (477699)



For ordering information, see next page

All dimensions provided are nominal. Allowance must be made for dimensional tolerance in handcrafted glasses.

REV 10/14



LUNA

120V PENDANTS

ORDERING:

CONNECTION	GLASS OPTIONS	- LAMP OPTIONS	- METAL FINISH	OPTIONS
Cord Fixture	477607 Opal Matte	(blank) 100W A19 Incan	BR Bronze	L 15' cord
1JC 1 Lt. Dome	477619 Carrera	11 26W TBX 120V	SN Satin Nickel	LW Low wattage
1JT 1 Lt. Flat	477699 Opal-Frost	R1 26W TBX 277V		labeling
		GU24 26W GU24 120V		-
Cable Fixture		LED 10W LED 120V,		
1KX 1 Lt. Dome		dimmable		
Stem Fixture				

1TT 1 Lt. Flat

Ex. 1JC-477699-SN Luna Pendant w/ Opal-Frost Glass, Satin Nickel Finish

LED 120V PENDANTS:

- Internal driver integrated in the lamp, GU24 base
- Total power of only 10 watts
- · Dimmable with a standard dimmer
- Rated life: 30,000 hours
- Frosted acrylic diffuser
- 800 lumens
- CCT: 2800° Kelvin
- CRI: 80+

ACCESSORIES:

ADDITIONAL STEM SECTIONS:

Additional connecting stems are available to increase overall length, up to 10' max. Telescoping adjustable section allows up to 3" movement.

T20A-SN or T20A-BR	Adj. Section
T203-SN or T203-BR	3" Section
T206-SN or T206-BR	6" Section
T212-SN or T212-BR	12" Section
T218-SN or T218-BR	18" Section

LONGER CORD LENGTHS:

Longer cord length of 15' available. Add an " $\boldsymbol{\mathsf{L}}$ " to the end of the item number, i.e. 1JC-169707-SNL.

CORD SLEEVES:

If concealing the cord is desired, order our 0.25" dia. metal sleeves. Each sleeve is 18" long and may be field cut.

T118-BR Bronze

Suspension hooks allow cord drops to be placed wherever desired. Suitable

HOW TO ORDER A MULTILIGHT FIXTURE

To order, simply place the 3 character multilight code (shown to the *right*) as the cord fixture option:

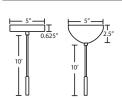
Example: 3BC-493007-SN

3 Light round, Copa Opal glass, Satin Nickel finish

Project Information:

PENDANT OPTIONS:

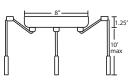
MONOPOINT PENDANT CANOPY



 Flat or Dome Canopy styles. Dome style allows adjustment without cutting cord. Suitable for sloped ceilings Cord: 10' SVT, 5" sleeve at socketholder (V Series utilizes SJT-type)

Bronze or Satin Nickel

3BB or 3JB 3 LIGHT LINEAR CANOPY

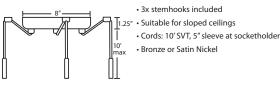


Suitable for sloped ceilings

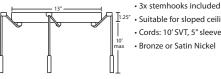
2x stemhooks included

 Cords: 10' SVT, 5" sleeve at socketholder Bronze or Satin Nickel

3BC or 3JC 3 LIGHT ROUND CANOPY

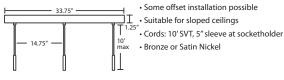


3BW or 3JW 3 LIGHT LARGE ROUND CANOPY

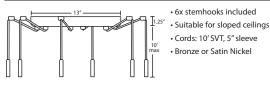


- 1.25" Suitable for sloped ceilings Cords: 10' SVT, 5" sleeve at socketholder
 - Bronze or Satin Nickel

3BV or 3JV 3 LIGHT BAR CANOPY



6BC or 6JC 6 LIGHT ROUND CANOPY



CABLE-HUNG PENDANT

- 1x 10' aircraft-guality stainless steel cable
- Suitable for sloped ceilings
- 1x lampholder
- · 4-pin CFL options available
- Cord: 10' AWM-type provided
- Bronze or Satin Nickel

STEM PENDANT



 Swivel at canopy, suitable for sloped ceilings Includes telescoping section plus 4 connectable stem sections, (1x 3", 1x 6", 1x 12", 1x 18"), 10' max

T118-SN Satin Nickel

STEMHOOKS:

for sloped ceilings.

T103BR Bronze T103SN Satin Nickel