

# GORDY

120V PENDANTS

# location:

# **SPECIFICATIONS:**

#### **DESCRIPTION**

Cord-hung or stem-mount pendant with cut-out dome metal shade.

#### LAMPING

**Standard:** 60W A19 120V incandescent, suitable for dimming, lamp not included. **LED:** 10W Replaceable LED Lamp 120V, dimmable, 80+ CRI, 2800°K CCT, 800 lumens, 30,000 hours. Lamp included.

## **DIFFUSER**

Shade shall be plated spun steel of various decors, with foil finished internal reflector. 13" Dia. x 7" H

### **SUSPENSION**

**Cord-hung:** 10' SVT-type cord, complete with 5" decorative sleeve at the socketholder. Jacket coordinates with metal finish. Available on 1, 3 or 6 light canopies, shown on next page. Plated stamped steel construction. Bronze or Satin Nickel.

**Stem-mount:** 4 connectable stem sections (3", 6", 12" and 18" lengths), 10' max. 5" Dia. canopy (with swivel) and stem sections are plated steel. Bronze or Satin Nickel.

### **MOUNTING**

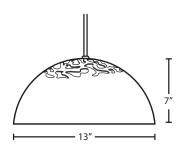
Installs directly to a 4" octagonal ceiling box. Suitable for sloped ceilings.

#### **LABELS**

UL or ETL Listed. Suitable for Damp Locations (interior use only). Consult factory concerning lower wattage labeling for energy requirements.



SATIN NICKEL W/ SILVER REFLECTOR & DARK BRONZE W/ GOLD REFLECTOR





# GORDY

**120V PENDANTS** 

# **ORDERING:**

 CONNECTION
 - SHADE OPTIONS - LAMP OPTIONS
 - METAL FINISH

 Pendant Fixtures
 GORDY Gordy
 (blank) 60W Incan
 BR Bronze

 1JC Dome Canopy
 LED 10W LED 120V dimmable
 SN Satin Nickel

Stem Fixtures

1TT Flat Canony

**Ex. 1JT-GORDY-LED-SN**Gordy LED Pendant, Satin Nickel Finish

### **LED 120V PENDANTS:**

- Internal driver integrated in the lamp, GU24 base
- Total power of only 10 watts
- · Dimmable with a standard dimmer
- Rated life: 30,000 hours
- Frosted acrylic diffuser
- 800 lumens
- CCT: 2800° Kelvin
- CRI: 80+

# **ACCESSORIES:**

### **ADDITIONAL STEM SECTIONS:**

Additional connecting stems are available to increase overall length, up to 10' max. Telescoping adjustable section allows up to 3" movement.

T20A-SN or T20A-BR Adj. Section T203-SN or T203-BR 3" Section T206-SN or T206-BR 6" Section T212-SN or T212-BR 12" Section T218-SN or T218-BR 18" Section

# LONGER CORD LENGTHS:

Longer cord length of 15' available. Add an "L" to the end of the item number, i.e. 1JC-169707-SNL.

#### **CORD SLEEVES:**

If concealing the cord is desired, order our 0.25" dia. metal sleeves. Each sleeve is 18" long and may be field cut.

T118-SN Satin Nickel T118-BR Bronze

#### **STEMHOOKS:**

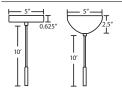
Suspension hooks allow cord drops to be placed wherever desired. Suitable for sloped ceilings.

T103BR Bronze
T103SN Satin Nickel

# Project Information:

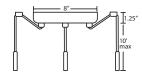
# **PENDANT OPTIONS:**

# MONOPOINT PENDANT CANOPY



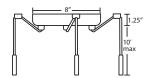
- Flat or Dome Canopy styles. Dome style allows adjustment without cutting cord.
- Suitable for sloped ceilings
- Cord: 10' SVT, 5" sleeve at socketholder (V Series utilizes SJT-type)
- · Bronze or Satin Nickel

## **3BB or 3JB** 3 LIGHT LINEAR CANOPY



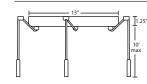
- 2x stemhooks included
- Suitable for sloped ceilings
- Cords: 10' SVT, 5" sleeve at socketholder
- Bronze or Satin Nickel

# **3BC or 3JC** 3 LIGHT ROUND CANOPY



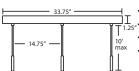
- 3x stemhooks included
- 1.25 Suitable for sloped ceilings
  - Cords: 10' SVT, 5" sleeve at socketholder
  - Bronze or Satin Nickel

# 3BW or 3JW 3 LIGHT LARGE ROUND CANOPY



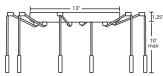
- 3x stemhooks included
- Suitable for sloped ceilings
- Cords: 10' SVT, 5" sleeve at socketholder
- Bronze or Satin Nickel

# **3BV or 3JV** 3 LIGHT BAR CANOPY



- Some offset installation possible
- L<sub>25"</sub>• Suitable for sloped ceilings
- Cords: 10' SVT, 5" sleeve at socketholder
- Bronze or Satin Nickel

# **6BC or 6JC** 6 LIGHT ROUND CANOPY



- 6x stemhooks included
- Suitable for sloped ceilings
- Cords: 10' SVT, 5" sleeve
- Bronze or Satin Nickel

## STEM PENDANT



- Swivel at canopy, suitable for sloped ceilings
- Includes telescoping section plus 4 connectable stem sections, (1x 3", 1x 6", 1x 12", 1x 18"), 10' max
- Bronze or Satin Nickel

#### **HOW TO ORDER A MULTILIGHT FIXTURE**

To order, simply place the 3 character multilight code (shown above) as the cord fixture option:

Example: 3BC-493007-SN

3 Light round, Copa Opal glass, Satin Nickel finish - pg. 63 of the catalog