

## ALLY 8 / 12

**120V PENDANTS** 

location:

## **SPECIFICATIONS:**

#### **DESCRIPTION**

Cord-hung pendant with glass diffuser.

## **LAMPING**

**Standard:** 60W Medium-based 120V, lamp not included. Dimmable with standard incandescent dimmer (not included).

EDI: 40W Edison Filament Medium-based, 120V, lamp included.

**LED Filament:** 5W Replaceable LED Filament lamp, 120V, dimmable, 80+ CRI, 2200°K CCT, 450 lumens, 15,000 hours, lamp included.

#### **DIFFUSER**

Shade shall be of glass in various decors.

**Ally 8:** 7.875" Dia. x 6.5" H **Ally 12:** 11.75" Dia. x 9.75" H

## **SUSPENSION**

**Cord-hung:** 10' SVT-type cord, complete with 5" decorative sleeve at the socketholder. Jacket coordinates with metal finish. Plated stamped steel construction. Bronze or Satin Nickel. See next page for mulit light options.

#### MOUNTING

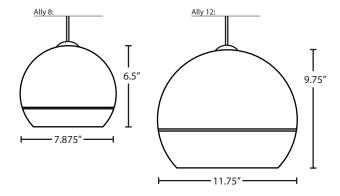
Installs directly to a 4" octagonal ceiling box. Suitable for sloped ceilings.

## **LABELS**

UL or ETL Listed. Suitable for Damp Locations (interior use only).
Consult factory concerning lower wattage labeling for energy requirements.



AMBER/CLEAR (ALLY8AM) & SMOKE/CLEAR (ALLY12SM)





# Project Information:

## For ordering information, see next page

All dimensions provided are nominal.

Allowance must be made for dimensional tolerance in handcrafted glasses.

**REV 3/18** 



#### **ORDERING:**

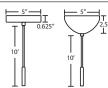
Multi light available

See options to right

CONNECTION **SHADE OPTIONS LAMP OPTIONS** METAL FINISH ALLY8AM 7.875" Amber/Clear (blank) 60W A19 Incan Pendant Fixtures **BR** Bronze 1JC Dome Canopy ALLY8BL 7.875" Blue/Clear EDI 40W Edison SN Satin Nickel 1JT Flat Canopy ALLY8SM 7.875" Smoke/Clear **EDIL** 5W LED Filament ALLY12AM 11.75" Amber/Clear ALLY12BL 11.75" Blue/Clear Multi liaht J For Multi light ALLY12SM 11.75" Smoke/Clear Canopy Ex. 1JT-ALLY8AM-SN Ally 8 Pendant, Amber Shade, Satin Nickel Finish

## **PENDANT OPTIONS:**

#### 1JT / 1JC / J MONOPOINT PENDANT CANOPY



- Flat (1JT) or Dome (1JC) Canopy styles. Dome style allows adjustment without cutting cord.
- "J" option is pendant less canopy for multiport canopy (options to the right)
- Suitable for sloped ceilings
- Cord: 10' SVT, 5" sleeve at socketholder (V Series utilizes SJT-type)
- Bronze or Satin Nickel

## **ACCESSORIES:**

## **ADDITIONAL STEM SECTIONS:**

Additional connecting stems are available to increase overall length, up to 10' max. Telescoping adjustable section allows up to 3" movement.

 T20A-SN or T20A-BR
 Adj. Section

 T203-SN or T203-BR
 3" Section

 T206-SN or T206-BR
 6" Section

 T212-SN or T212-BR
 12" Section

 T218-SN or T218-BR
 18" Section

## LONGER CORD LENGTHS:

Longer cord length of 15' available. Add an "L" to the end of the item number, i.e. 1JC-169707-SNL.

#### **LOW WATTAGE LABELING:**

Incandescent fixture supplied with 16 watt relamp label.
Add an "LW" to the end of the item number, i.e. 1JC-169707-SN-LW.

## **CORD SLEEVES:**

If concealing the cord is desired, order our 0.25" dia. metal sleeves. Each sleeve is 18" long and may be field cut.

T118-SN Satin Nickel T118-BR Bronze

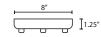
## STEMHOOKS:

Suspension hooks allow cord drops to be placed wherever desired. Suitable for sloped ceilings.

T103BR Bronze T103SN Satin Nickel

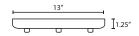
## **MULTIPORT CANOPY OPTIONS:**

#### T33X 3 LIGHT ROUND CANOPY



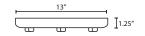
- Suitable for sloped ceilings
- · Bronze or Satin Nickel
- 10" Dia. shades MAX, with staggered heights

## T33XL 3 LIGHT LARGE ROUND CANOPY



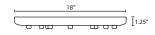
- Suitable for sloped ceilings
- Bronze or Satin Nickel
- 16" Dia. shades MAX, with staggered heights

## T36X 6 LIGHT ROUND CANOPY




- Suitable for sloped ceilings
- Bronze or Satin Nickel
- 10" Dia. shades MAX, with staggered heights

#### T39X 9 LIGHT ROUND CANOPY



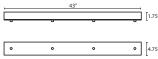
- · Suitable for sloped ceilings
- Bronze or Satin Nickel
- 10" Dia. shades MAX, with staggered heights

#### T33V 3 LIGHT BAR CANOPY




- Suitable for sloped ceilings
- Bronze or Satin Nickel
- 20" Dia. shades MAX, with staggered heights

## T34V 4 LIGHT BAR CANOPY



- Suitable for sloped ceilings
- $I^{1.75"}$  Bronze or Satin Nickel
  - 20" Dia. shades MAX, with staggered heights

## T37V 7 LIGHT BAR CANOPY



- Suitable for sloped ceilings
- Bronze or Satin Nickel
- 14" Dia. shades MAX, with staggered heights

## **HOW TO ORDER A MULTILIGHT FIXTURE**

Order your canopy with the selected 120V multi light pendants (indicated by "B" or "J" prefix) for the complete fixture:

**Example: 1x T33XL-SN** (3 Light Large Round Canopy)

1x J-ALLY8SM-SN (Ally 8 Pendant in Smoke/Clear)

1x J-ALLY8BL-SN (Ally 8 Pendant in Blue/Clear)

1x J-ALLY12AM-SN (Ally 12 Pendant in Amber/Clear)